

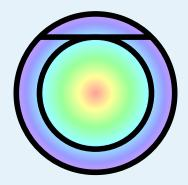


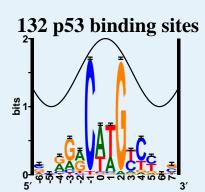



Why Do Restriction Enzymes Prefer 4 and 6 Base DNA Sequences?

Thomas D. Schneider, Ph.D. Vishnu Jejjala, Ph.D.

Molecular Information Theory Group Center for Cancer Research RNA Biology Laboratory National Cancer Institute Frederick, MD 21702-1201 and University of the Witwatersrand Johannesburg, South Africa









CLAUDE E. SHANNON

• April 30, 1916 - February 24, 2001



CLAUDE E. SHANNON

- April 30, 1916 February 24, 2001
- Founded Information Theory



A Mathematical Theory of Communication

By C. E. SHANNON

INTRODUCTION

THE recent development of various methods of modulation such as PCM and PPM which exchange bandwidth for signal-to-noise ratio has intensified the interest in a general theory of communication. A basis for such a theory is contained in the important papers of Nyquist¹ and Hattley² on this subject. In the present paper we will extend the theory to include a number of new factors, in particular the effect of noise in the channel, and the savings possible due to the statistical structure of the original message and due to the nature of the final destination of the information.

The fundamental problem of communication is that of reproducing at one point either exactly or approximately a message selected at another point. Frequently the messages have *meaning*; that is they refer to or are correlated according to some system with certain physical or conceptual entities. These semantic aspects of communication are irrelevant to the engineering problem. The significant aspect is that the actual message is one *selected from a set* of possible messages. The system must be designed to operate for each possible selection not just the one which will actually be chosen since this is unknown at the time of design.

If the number of messages in the set is finite then this number or any monotonic function of this number can be regarded as a measure of the information produced when one message is chosen from the set, all choices being equally likely. As was pointed out by Hartley the most natural choice is the logarithmic function. Although this definition must be generalized considerably when we consider the influence of the statistics of the message and when we have a continuous range of messages, we will in all cases use an essentially logarithmic measure.

The logarithmic measure is more convenient for various reasons:

- It is practically more useful. Parameters of engineering importance such as time, bandwidth, number of relays, etc., tend to vary linearly with the logarithm of the number of possibilities. For example, adding one relay to a group doubles the number of possible states of the relays. It adds 1 to the base 2 logarithm of this number. Doubling the time roughly squares the number of possible messages, or doubles the logarithm, etc.
- 2. It is nearer to our intuitive feeling as to the proper measure. This is closely related to (1) since we intuitively measures entities by linear comparison with common standards. One feels, for example, that two punched cards should have twice the capacity of one for information storage, and two identical channels twice the capacity of one for transmitting information.
- It is mathematically more suitable. Many of the limiting operations are simple in terms of the logarithm but would require clumsy restatement in terms of the number of possibilities.

The choice of a logarithmic base corresponds to the choice of a unit for measuring information. If the base 2 is used the resulting units may be called binary digits, or more briefly *bits*, a word suggested by J. W. Tukey. A device with two stable positions, such as a relay or a flip-flop circuit, can store one bit of information. N such devices can store N bits, since the total number of possible states is 2^N and $\log_2 2^N = N$. If the base 10 is used the units may be called decimal digits. Since

 $log_2 M = log_{10} M / log_{10} 2$ = 3.32 log_{10} M,

¹Nyquist, H., "Certain Factors Affecting Telegraph Speed," Bell System Technical Journal, April 1924, p. 324; "Certain Topics in Telegraph Transmission Theory," AIEE Trans., v. 47, April 1928, p. 617. "Hartley, R. V.L., "Transmission of Hofmation," Bell System Technical Journal, July 1928, p. 535.

]

- CLAUDE E. SHANNON
- April 30, 1916 February 24, 2001
- Founded Information Theory
- Important papers: 1948

The fundamental p

If the number of me can be regarded as a n choices being equally

> It is practically n of relays etc. te

> > adding one relay

logarithm of this

doubles the loga

tuitively measure

two punched car

channels twice th

The choice of a los

base 2 is used the rest

J. W. Tukey. A device


information N such de

If the base 10 is used th

¹Nyquist, H., "Certain Fa Telegraph Transmission The ²Hartley, R. V. L., "Trans

2. It is nearer to our

function. Although thi statistics of the messay essentially logarithmic The logarithmic me



CLAUDE E. SHANNON

- April 30, 1916 February 24, 2001
- Founded Information Theory
- Important papers: 1948, 1949

A Mathematical Theory of Communication

By C. E. SHANNON

INTRODUCTION

The recent development of various methods of modulation such as PCM and PPM which exchange bandwidth for signal-to-noise ratio has intensified the interest in a general theory of communication. A basis for such a theory is contained in the important papers of Nyquist¹ and Hattley² on this subject. In the present paper we will extend the theory to include a number of new factors, in particular the effect of noise in the channel, and the savings possible due to the statistical structure of the original message and due to the nature of the final destination of the information.

proximately a message to or are correlated acc aspects of communicat message is one selection, not j possible selection, not j

CLAUDE E. SHANNON, MEMBER, IRE

Classic Paper

A method is developed for representing any communication system geometrically. Messages and the corresponding signals are points in two "function spaces," and the modulation process is a mapping of one space into the other. Using this representation, a number of results in communication theory are deduced concerning expansion and compression of bandwidth and the threshold effect. Formulas are found for the maximum rate of transmission of binary digits over a system when the signal is perturbed by various types of noise. Some of the properties of "ideal" systems which transmit at this maximum rate are discussed. The equivalent number of binary digits per second for certain information sources is calculated.

3. It is mathematic: I. INTRODUCTION rithm but would

A general communications system is shown schematically in Fig. 1. It consists essentially of five elements.

1) An Information Source: The source selects one message from a set of possible messages to be transmitted to the receiving terminal. The message may be of various types; for example, a sequence of letters or numbers, as in telegraphy or teletype, or a continuous function of time f(t), as in radio or telephony.

2) The Transmitter: This operates on the message in some way and produces a signal suitable for transmission to the receiving point over the channel. In telephony, this operation consists of merely changing sound pressure into a proportional electrical current. In telegraphy, we have a encoding operation which produces a sequence of dots, dashes, and spaces corresponding to the letters of the message. To take a more complex example, in the case of multiplex PCM telephony the different speech functions must be sampled, compressed, quantized and encoded, and finally interleaved properly to construct the signal.

3) The Channel: This is merely the medium used to transmit the signal from the transmitting to the receiving point. It may be a pair of wires, a coaxial cable, a band of radio frequencies, etc. During transmission, or at the receiving terminal, the signal may be perturbed by noise or distortion. Noise and distortion may be differentiated on the basis that distortion is a fixed operation applied to the signal, while noise involves statistical and unpredictable

Publisher Item Identifier S 0018-9219(98)01299-7.

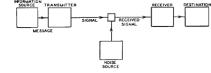


Fig. 1. General communications system.

perturbations. Distortion can, in principle, be corrected by applying the inverse operation, while a perturbation due to noise cannot always be removed, since the signal does not always undergo the same change during transmission.

4) The Receiver: This operates on the received signal and attempts to reproduce, from it, the original message. Ordinarily it will perform approximately the mathematical inverse of the operations of the transmitter, although they may differ somewhat with best design in order to combat noise.

5) The Destination: This is the person or thing for whom the message is intended.

Following Nyquist¹ and Hartley,² it is convenient to use a logarithmic measure of information. If a device has *n* possible positions it can, by definition, store log_b *n* units of information. The choice of the base *b* amounts to a choice of unit, since log_b $n = \log_b c \log_c n$. We will use the base 2 and call the resulting units binary digits or bits. A group of *m* relays or flip-flop circuits has 2^m possible sets of positions, and can therefore store log₂ $2^m = m$ bits.

If it is possible to distinguish reliably M different signal functions of duration T on a channel, we can say that the channel can transmit $\log_2 M$ bits in time T. The *rate* of transmission is then $\log_2 M/T$. More precisely, the *channel capacity* may be defined as

$$C = \lim_{T \to \infty} \frac{\log_2 M}{T}.$$
 (1)

¹H. Nyquist, "Certain factors affecting telegraph speed," *Bell Syst. Tech. J.*, vol. 3, p. 324, Apr. 1924.

0018-9219/98\$10.00 © 1998 IEEE

This paper is reprinted from the PROCEEDINGS OF THE IRE, vol. 37, no. 1, pp. 10-21, Jan. 1949.

²R. V. L. Hartley, "The transmission of information," *Bell Syst. Tech. J.*, vol. 3, p. 535–564, July 1928.

The fundamental p proximately a message

If the number of me can be regarded as a n choices being equally

> It is practically n of relays etc. te

3. It is mathematic:

rithm but would

The choice of a los

base 2 is used the resu

J. W. Tukey. A device

information N such de


If the base 10 is used th

¹Nyquist, H., "Certain Fa Telegraph Transmission The ²Hartley, R. V. L., "Trans

adding one relay

function. Although thi statistics of the messay essentially logarithmic The logarithmic me

to or are correlated acc aspects of communicat message is one *selecter* possible selection, not



CLAUDE E. SHANNON

- April 30, 1916 February 24, 2001
- Founded Information Theory
- Important papers: 1948, 1949
- Result: modern communications!

A Mathematical Theory of Communication

By C. E. SHANNON

INTRODUCTION

The recent development of various methods of modulation such as PCM and PPM which exchange bandwidth for signal-to-noise ratio has intensified the interest in a general theory of communication. A basis for such a theory is contained in the important papers of Nyquivil¹ and Hartley² on this subject. In the present paper we will extend the theory to include a number of new factors, in particular the effect of noise in the channel, and the savings possible due to the statistical structure of the original message and due to the nature of the final destination of the information.

Communication in the Presence of Noise

CLAUDE E. SHANNON, MEMBER, IRE

Classic Paper

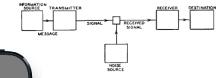
A method is developed for representing any communication system geometrically. Messages and the corresponding signals are points in two "function spaces," and the modulation process is a mapping of one space into the other. Using this representation, a number of results in communication theory are deduced concerning expansion and

logarithm of this doubles the loga 2. It is nearer to ou tuitively measure throo punched car channels twice th

I. INTRODUCTIO A general corr cally in Fig. 1. It 1) An Informati sage from a set (the receiving ter types; for examp in telegraphy or t f(t), as in radio 2) The Transmi some way and pr to the receiving 1 operation consist: a proportional el a encoding opera dashes, and space message. To take multiplex PCM must be sampled, finally interleaved 3) The Channel transmit the sign point. It may be of radio frequen receiving termina or distortion. Noi the basis that dis signal, while noi This paper is reprin...

, pp. 10–21, Jan. 1949. Publisher Item Identifier S 0018-9219(98)01299-7.





General communications system

ations. Distortion can, in principle, be corrected by 19 the inverse operation, while a perturbation due to annot always be removed, since the signal does not undergo the same change during transmission. *he Receiver:* This operates on the received signal empts to reproduce, from it, the original message. rily it will perform approximately the mathematical of the operations of the transmitter, although they ffer somewhat with best design in order to combat

he Destination: This is the person or thing for whom ssage is intended.

wing Nyquist¹ and Hartley,² it is convenient to use ithmic measure of information. If a device has ne positions it can, by definition, store $\log_b n$ units of ation. The choice of the base b amounts to a choice , since $\log_b n = \log_b c \log_c n$. We will use the base all the resulting units binary digits or bits. A group relays or flip-flop circuit has 2^m possible sets of ns, and can therefore store $\log_2 2^m = m$ bits.

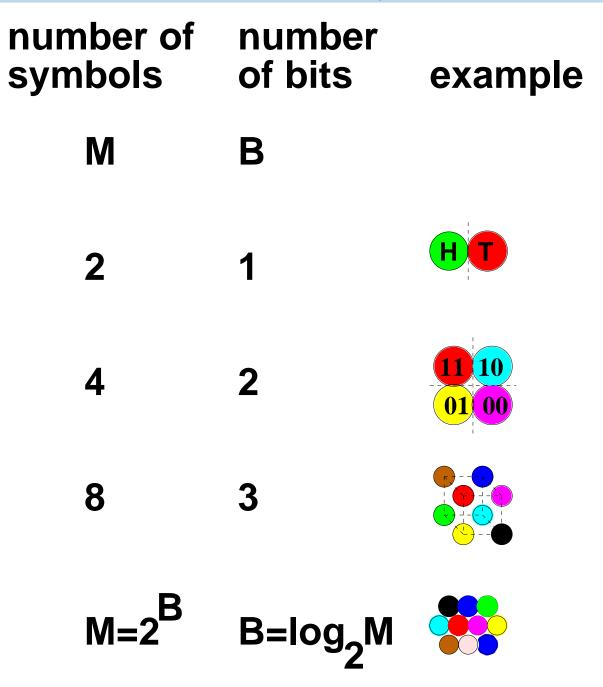
is possible to distinguish reliably M different signal ns of duration T on a channel, we can say that the l can transmit $\log_2 M$ bits in time T. The *rate* of ission is then $\log_2 M/T$. More precisely, the *channel* ty may be defined as

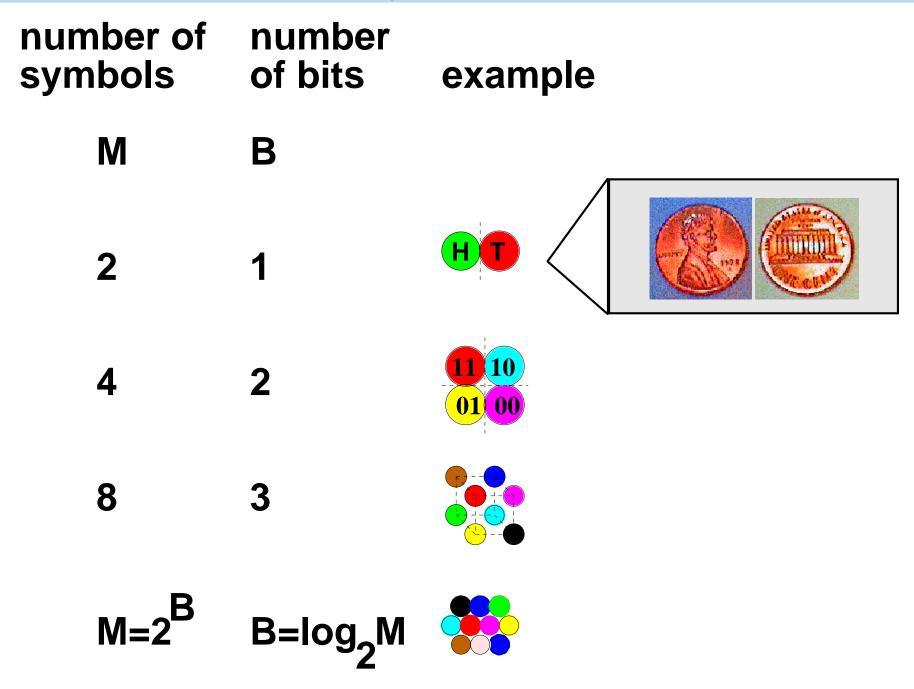
$$C = \lim_{T \to \infty} \frac{\log_2 M}{T}.$$
 (1)

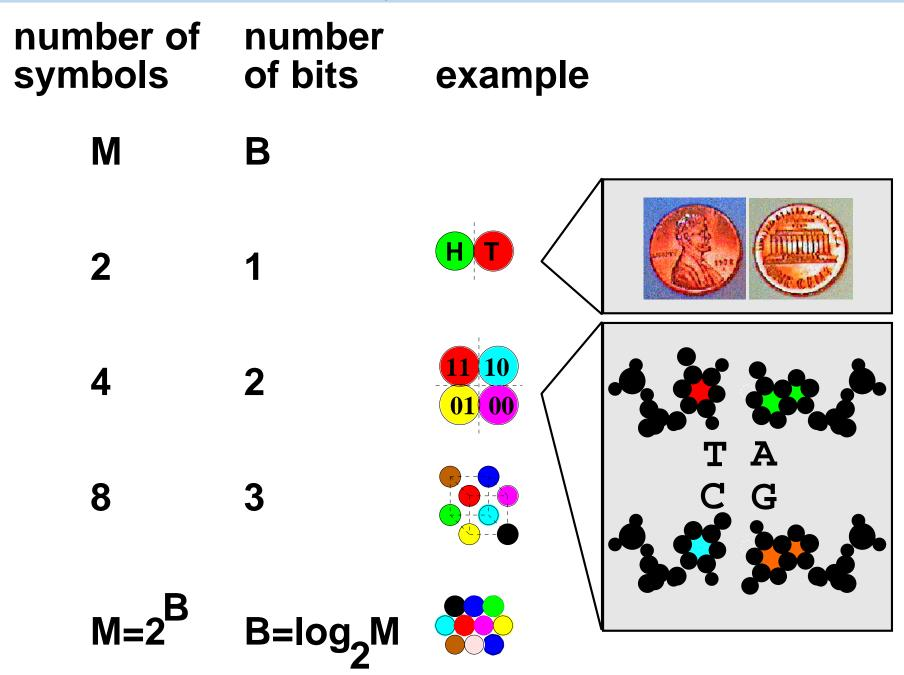
yquist, "Certain factors affecting telegraph speed," Bell Syst. Tech. i, p. 324, Apr. 1924.

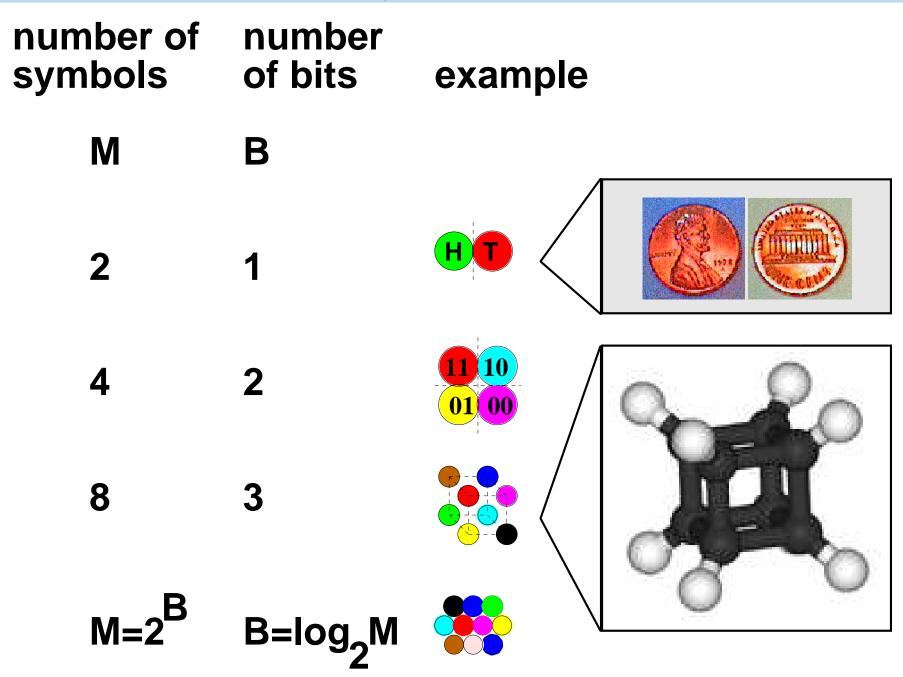
²R. V. L. Hartley, "The transmission of information," *Bell Syst. Tech. J.*, vol. 3, p. 535–564, July 1928.

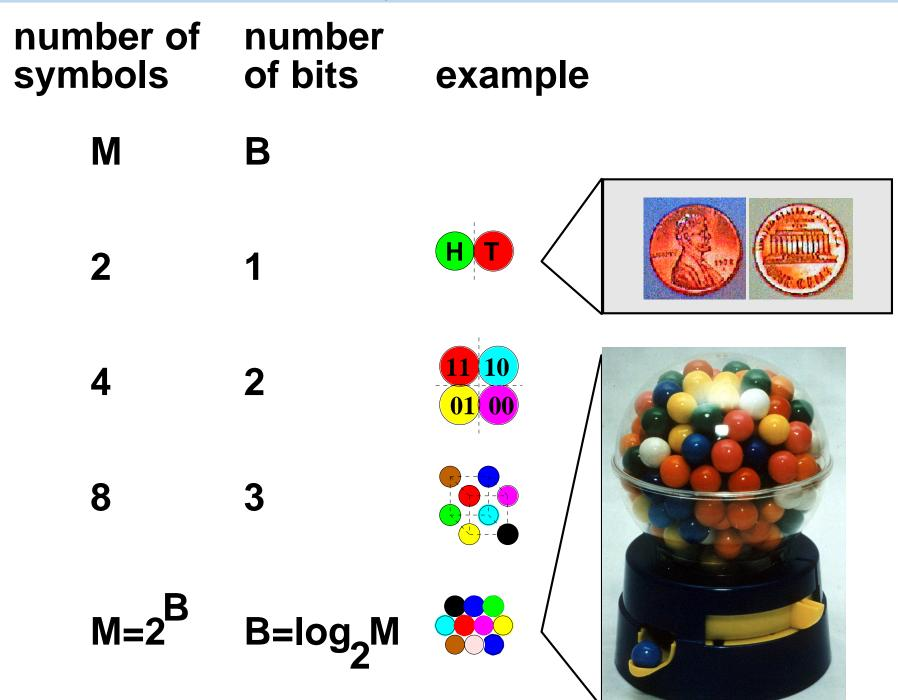
0018-9219/98\$10.00 © 1998 IEEE



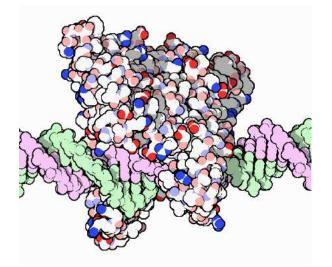








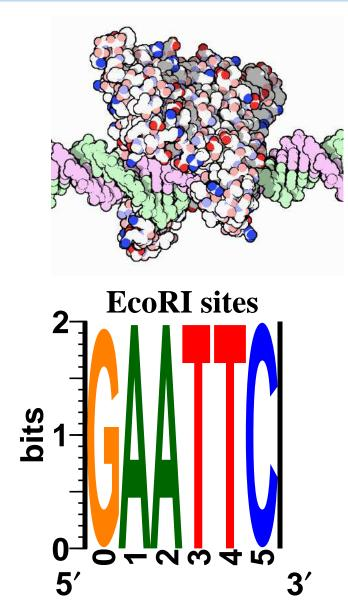
Information of EcoRI DNA Binding



• EcoRI - restriction enzyme

Information of EcoRI DNA Binding

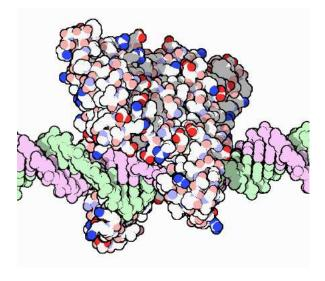
- EcoRI restriction enzyme
- \bullet EcoRI binds DNA at 5^\prime GAATTC 3^\prime

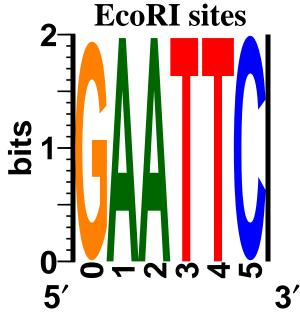


Information of EcoRI DNA Binding

- EcoRI restriction enzyme
- \bullet EcoRI binds DNA at 5^\prime GAATTC 3^\prime
- information required:

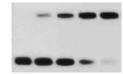
6 bases \times 2 bits per base = 12 bits





• Measured specific binding constant:

$$K_{spec} = 1.6 \times 10^5$$

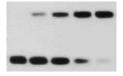


• Measured specific binding constant:

 $K_{spec} = 1.6 \times 10^5$

• Average energy dissipated by one molecule as it binds:

$$\Delta G_{spec}^{\circ} = -k_{\mathsf{B}}T\ln K_{spec} \qquad \text{(joules per binding)}$$



• Measured specific binding constant:

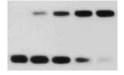
 $K_{spec} = 1.6 \times 10^5$

• Average energy dissipated by one molecule as it binds:

$$\Delta G_{spec}^{\circ} = -k_{\mathsf{B}}T\ln K_{spec} \qquad \text{(joules per binding)}$$

• The Second Law of Thermodynamics as a conversion factor:

$$\mathcal{E}_{min} = k_{\mathsf{B}}T\ln 2$$
 (joules per bit)



• Measured specific binding constant:

$$K_{spec} = 1.6 \times 10^5$$

• Average energy dissipated by one molecule as it binds:

$$\Delta G_{spec}^{\circ} = -k_{\mathsf{B}}T\ln K_{spec} \qquad \text{(joules per binding)}$$

• The Second Law of Thermodynamics as a conversion factor:

$$\mathcal{E}_{min} = k_{\mathsf{B}}T\ln 2$$
 (joules per bit)

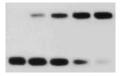
• Number of bits that could have been selected:

$$R_{energy} = -\Delta G^{\circ} / \mathcal{E}_{min}$$

$$= k_{\rm B} T \ln K_{spec} / k_{\rm B} T \ln 2$$

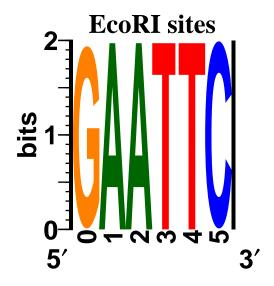
$$= \log_2 K_{spec} \iff \text{SO SIMPLE!}$$

$$= 17.3 \text{ bits per binding}$$



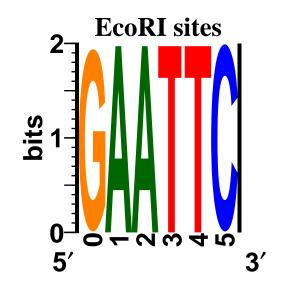
EcoRI could have made 17.3 binary choices

EcoRI could have made 17.3 binary choices ... but it only made 12 choices.



EcoRI could have made 17.3 binary choices ... but it only made 12 choices.

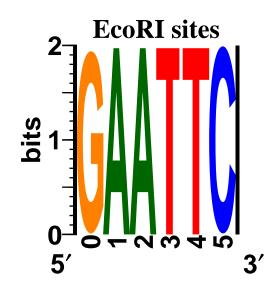
Efficiency is 'WORK' DONE / ENERGY DISSIPATED



EcoRI could have made 17.3 binary choices ... but it only made 12 choices.

Efficiency is 'WORK' DONE / ENERGY DISSIPATED

 $\frac{12 \text{ bits per binding}}{17.3 \text{ bits per binding}} = 0.7$

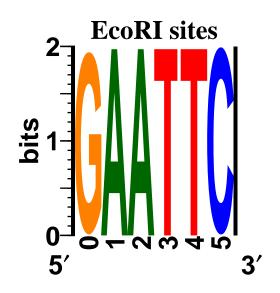


EcoRI could have made 17.3 binary choices ... but it only made 12 choices.

Efficiency is 'WORK' DONE / ENERGY DISSIPATED

 $\frac{12 \text{ bits per binding}}{17.3 \text{ bits per binding}} = 0.7$


The efficiency is 70%.



EcoRI could have made 17.3 binary choices ... but it only made 12 choices.

Efficiency is 'WORK' DONE / ENERGY DISSIPATED

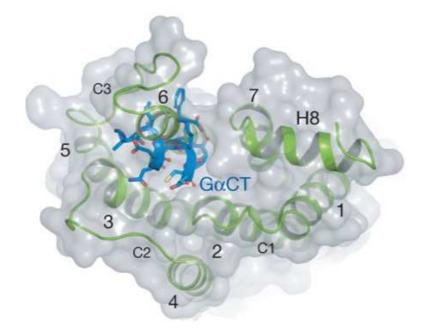
 $\frac{12 \text{ bits per binding}}{17.3 \text{ bits per binding}} = 0.7$



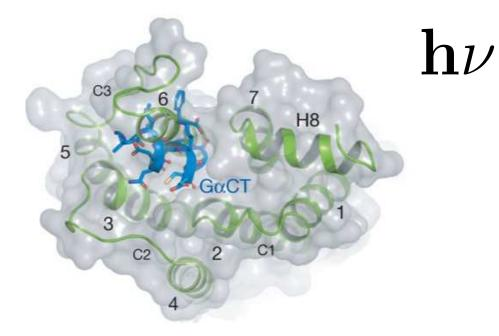
The efficiency is 70%.

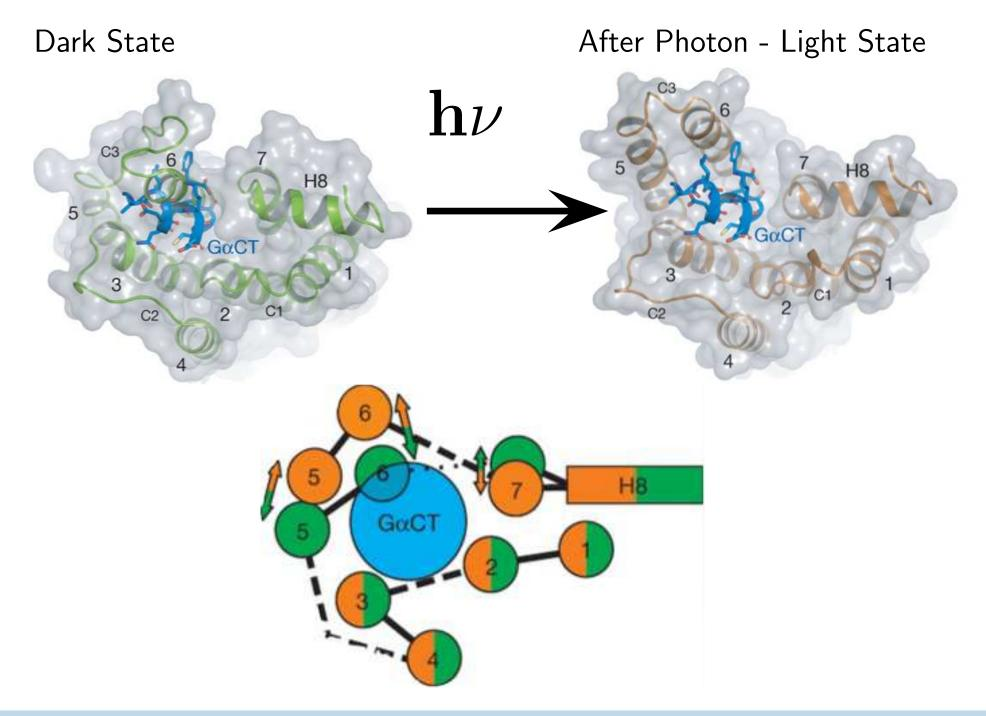
18 out of 19 DNA binding proteins give \sim 70% efficiency.

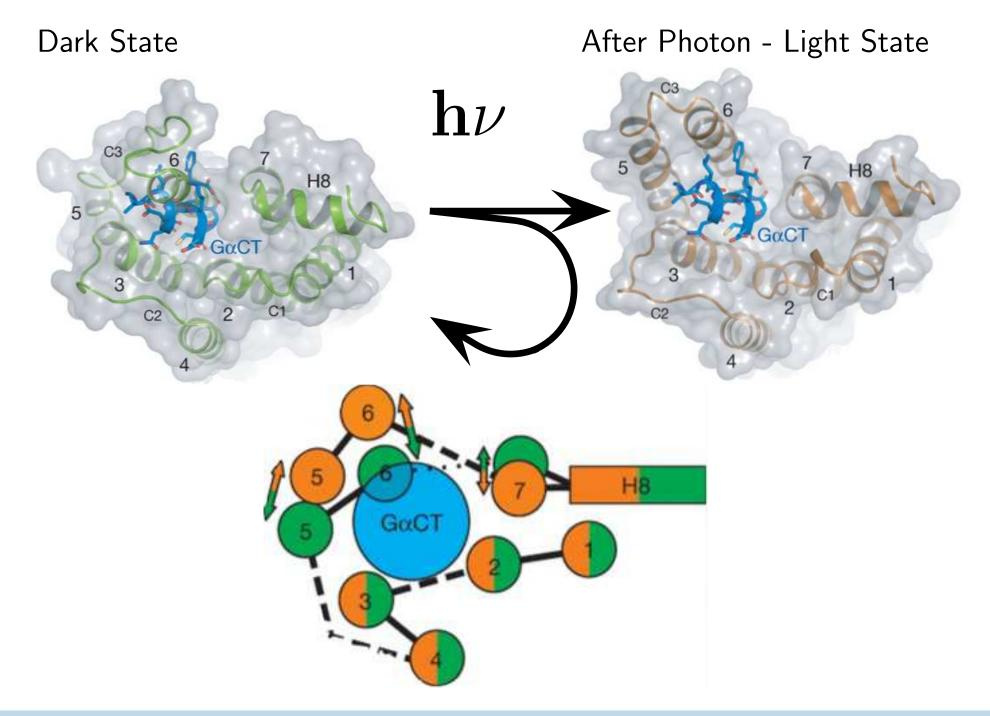
Dark State

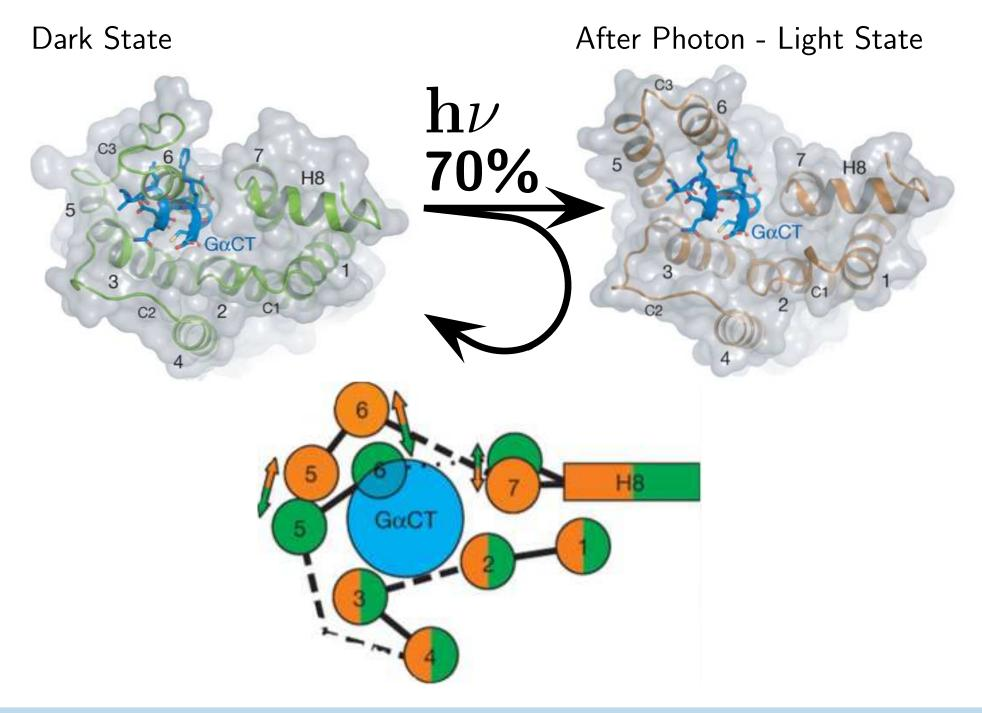


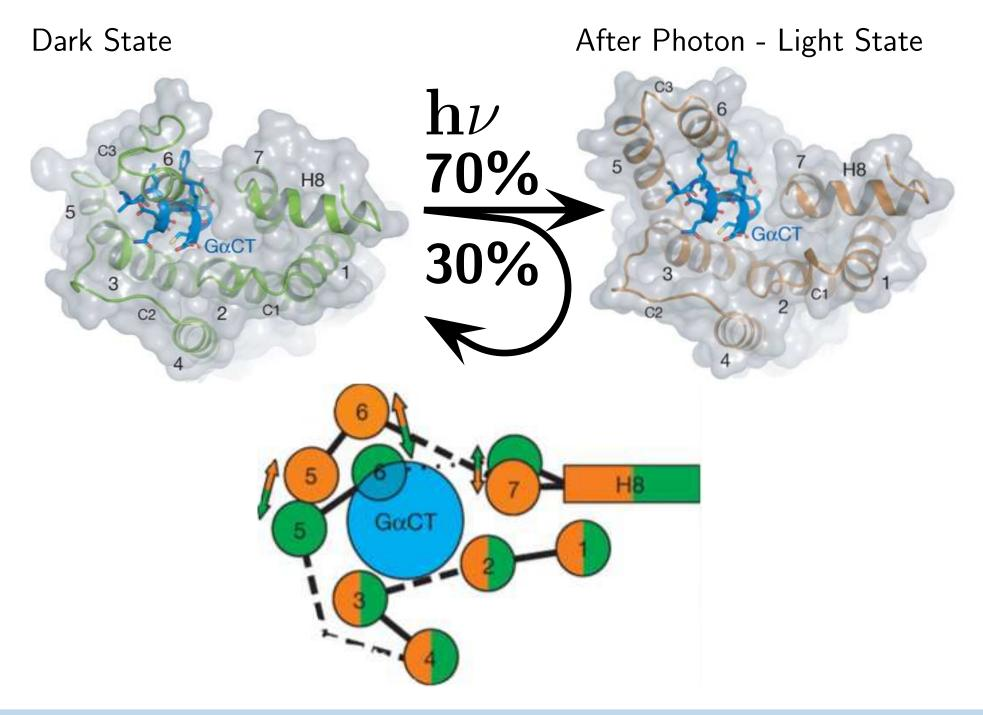
Dark State

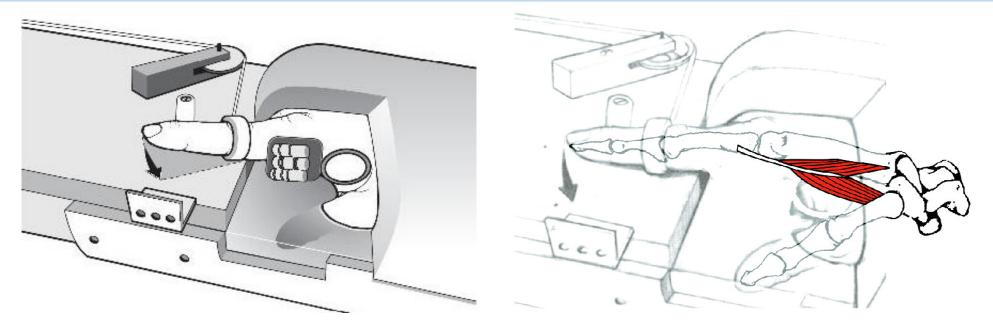




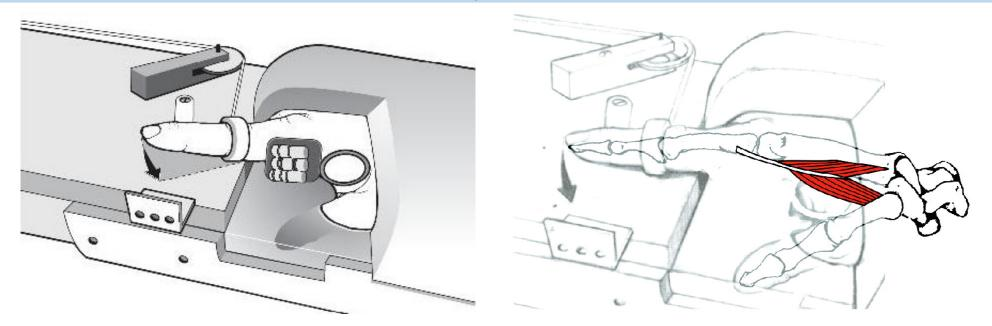




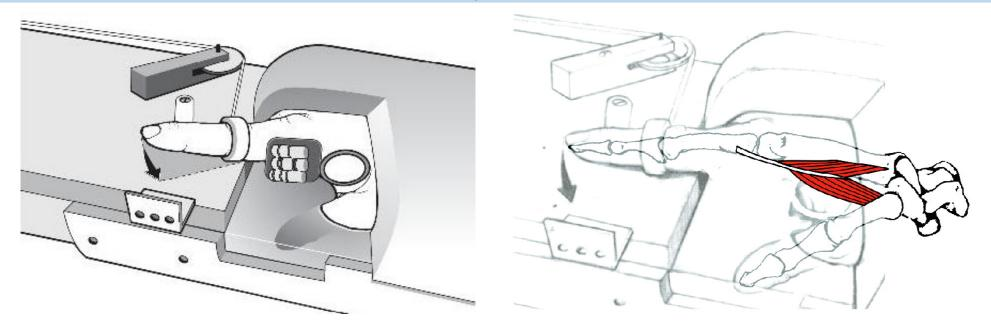





• Experiments by Kushmerick's lab since (at least) 1969




- Experiments by Kushmerick's lab since (at least) 1969
- new work: 2008, 2011



- Experiments by Kushmerick's lab since (at least) 1969
- new work: 2008, 2011
- Weight lifting gives work done

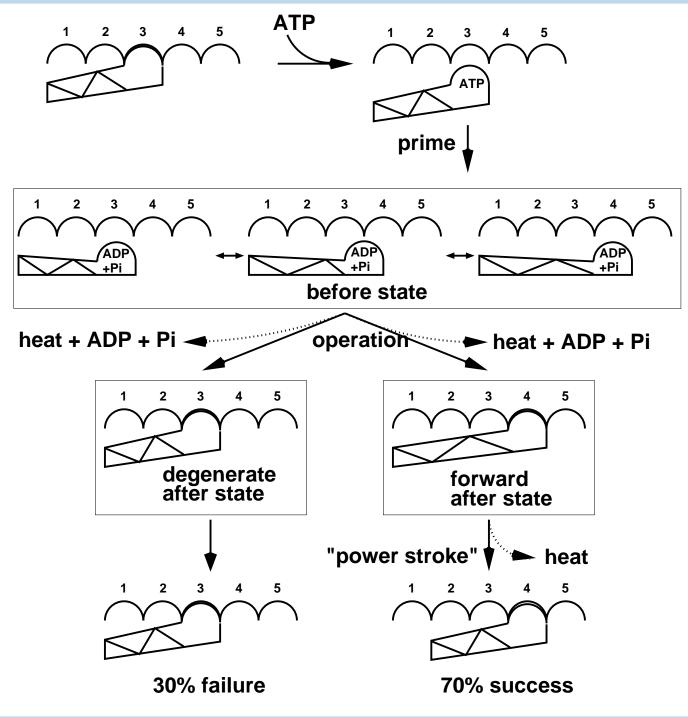


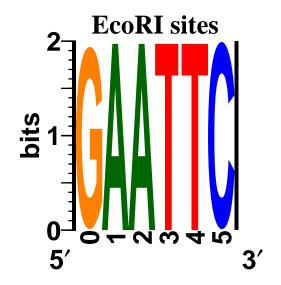
- Experiments by Kushmerick's lab since (at least) 1969
- new work: 2008, 2011
- Weight lifting gives work done
- NMR coil gives ATP = energy used

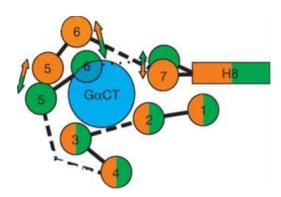


- Experiments by Kushmerick's lab since (at least) 1969
- new work: 2008, 2011
- Weight lifting gives work done
- NMR coil gives ATP = energy used
- Efficiency: 0.68 ± 0.09

Tom's Model of Muscle Mechanism

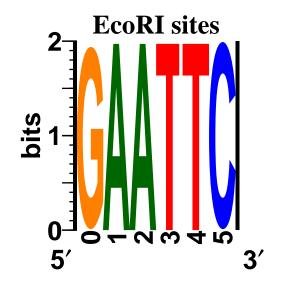


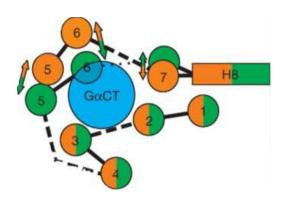




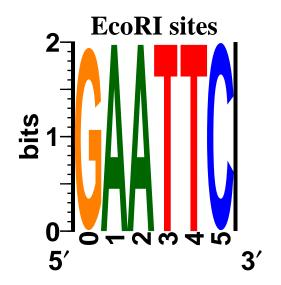
70% efficiency appears widely in biology:

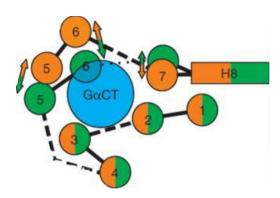
• DNA - protein binding



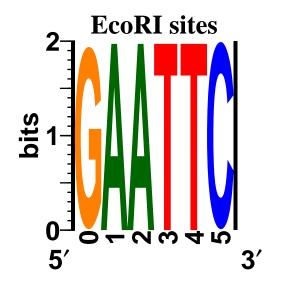


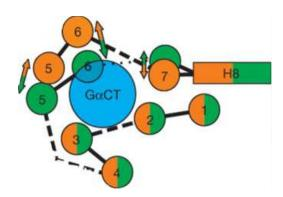
- DNA protein binding
- rhodopsin



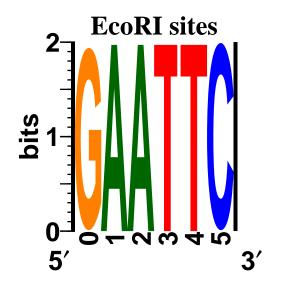


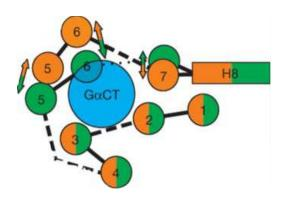
- DNA protein binding
- rhodopsin
- muscle



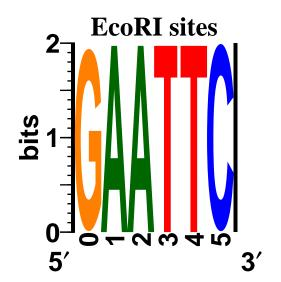


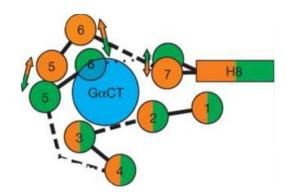
- DNA protein binding
- rhodopsin
- muscle
- other systems



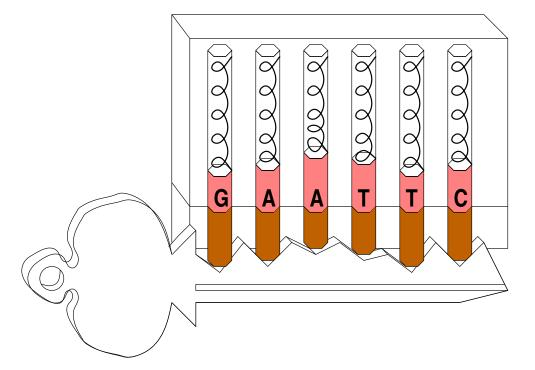


- DNA protein binding
- rhodopsin
- muscle
- other systems





Lock and Key



Like a key in a lock which has many independent pins, it takes many numbers to describe the vibrational state of a molecular machine

Gaussians

• Pin motion x has a Gaussian distribution:

$$p(x) = \frac{1}{\sqrt{2\pi\sigma^2}} e^{-\frac{(x-\mu)^2}{2\sigma^2}}$$

 $\mu = \text{mean}, \ \sigma = \text{standard deviation}$

Gaussians

• Pin motion x has a Gaussian distribution:

$$p(x) = \frac{1}{\sqrt{2\pi\sigma^2}} e^{-\frac{(x-\mu)^2}{2\sigma^2}}$$

 $\mu = {\rm mean}, \, \sigma = {\rm standard}$ deviation

 Gaussian distributions are generated by the sum of many small random variables


Gaussians

• Pin motion x has a Gaussian distribution:

 $\mu = {\rm mean}, \, \sigma = {\rm standard}$ deviation

- Gaussian distributions are generated by the sum of many small random variables
- Drunkard's walk: Galton's quincunx device!



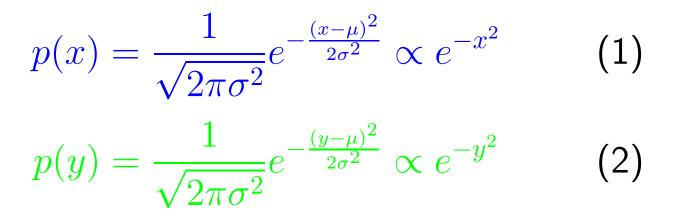


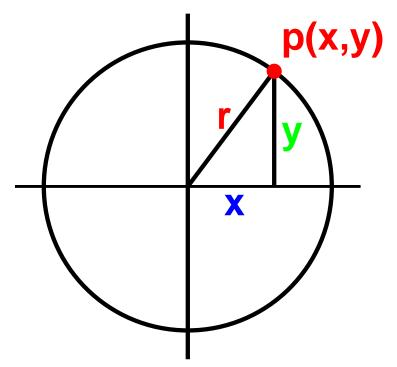
2

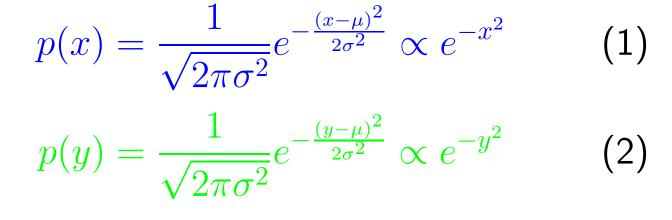
http://www.youtube.com/watch?v=xDIyAOBa_yU

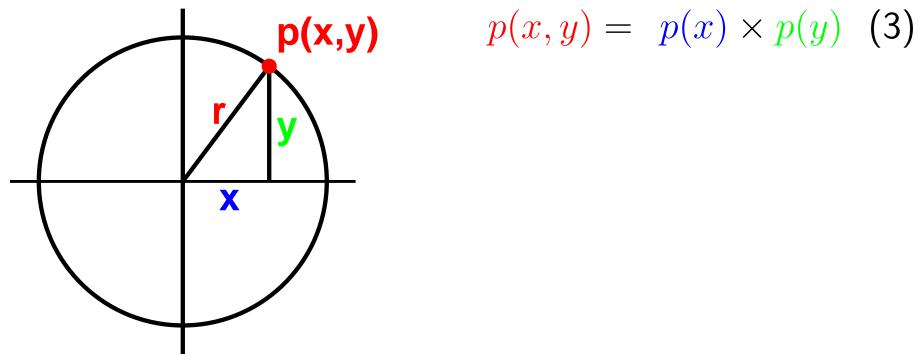
$$p(x) = \frac{1}{\sqrt{2\pi\sigma^2}} e^{-\frac{(x-\mu)^2}{2\sigma^2}}$$
(1)
$$p(y) = \frac{1}{\sqrt{2\pi\sigma^2}} e^{-\frac{(y-\mu)^2}{2\sigma^2}}$$
(2)

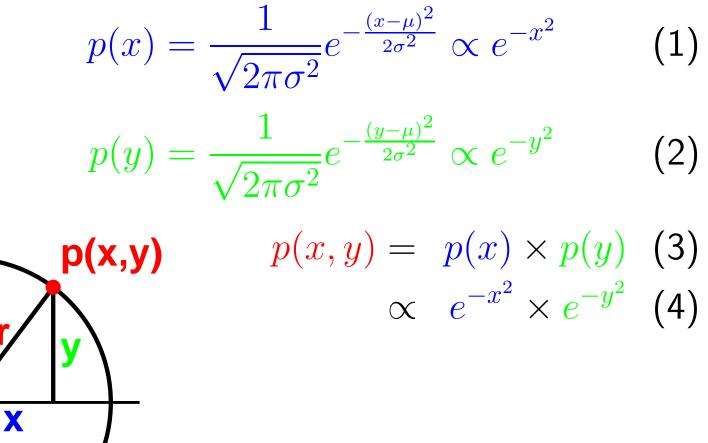
$$p(x) = \frac{1}{\sqrt{2\pi\sigma^2}} e^{-\frac{(x-\mu)^2}{2\sigma^2}} \propto e^{-x^2}$$
(1)
$$p(y) = \frac{1}{\sqrt{2\pi\sigma^2}} e^{-\frac{(y-\mu)^2}{2\sigma^2}} \propto e^{-y^2}$$
(2)

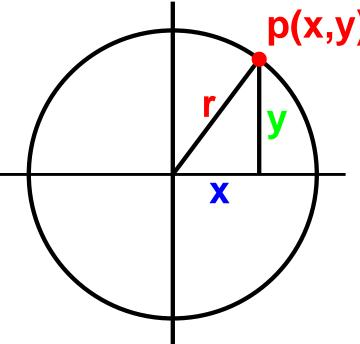


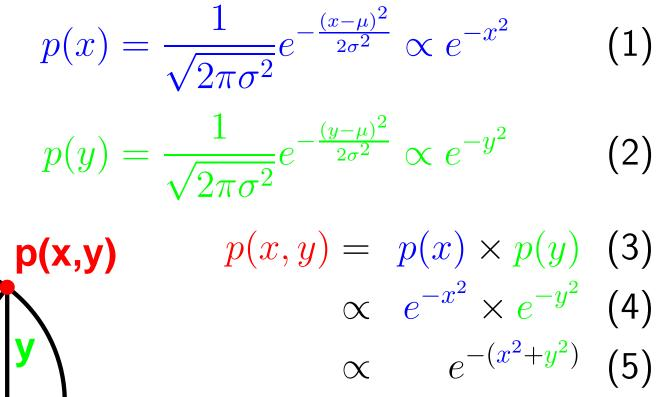


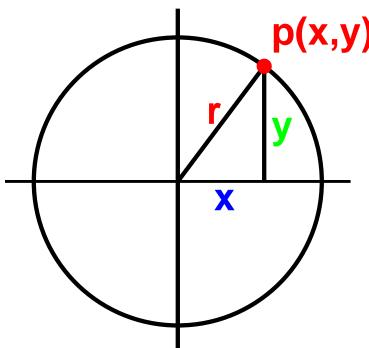


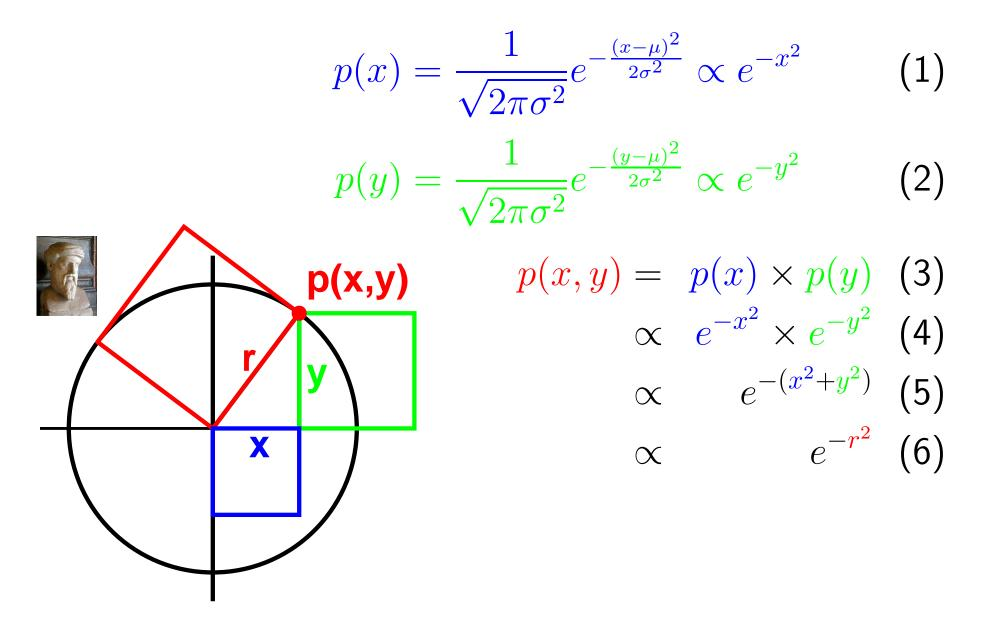




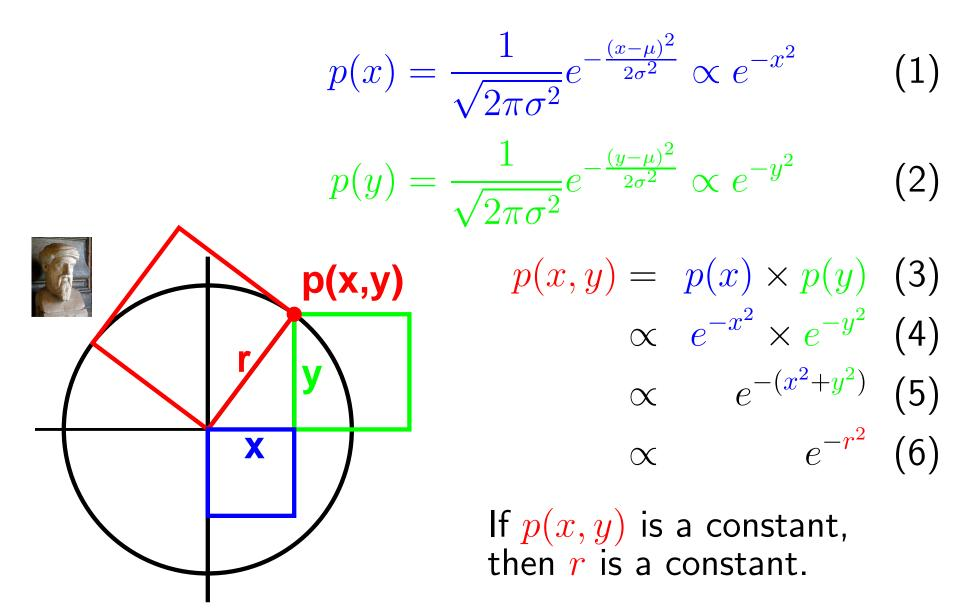




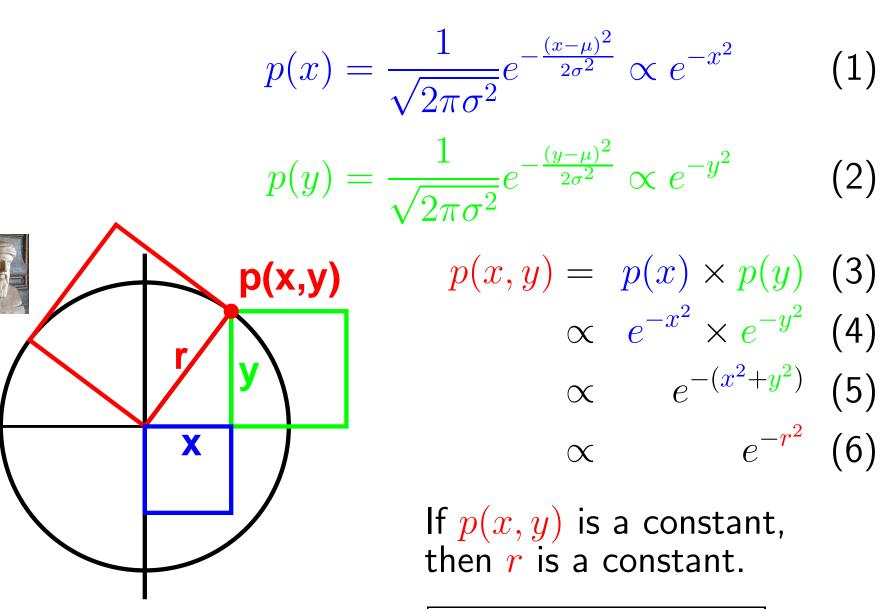




credit: http://en.wikipedia.org/wiki/Pythagoras

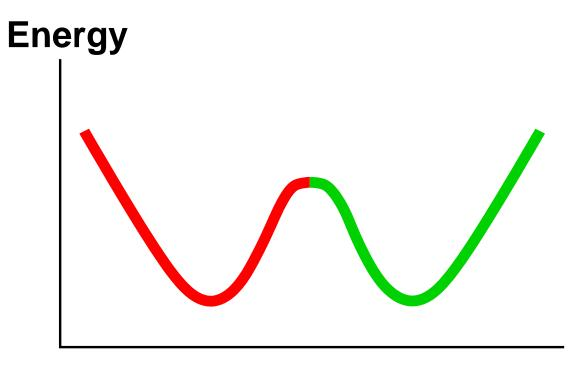


credit: http://en.wikipedia.org/wiki/Pythagoras



Circular distribution!

1 Dimension



States

1 dimension is too simple!

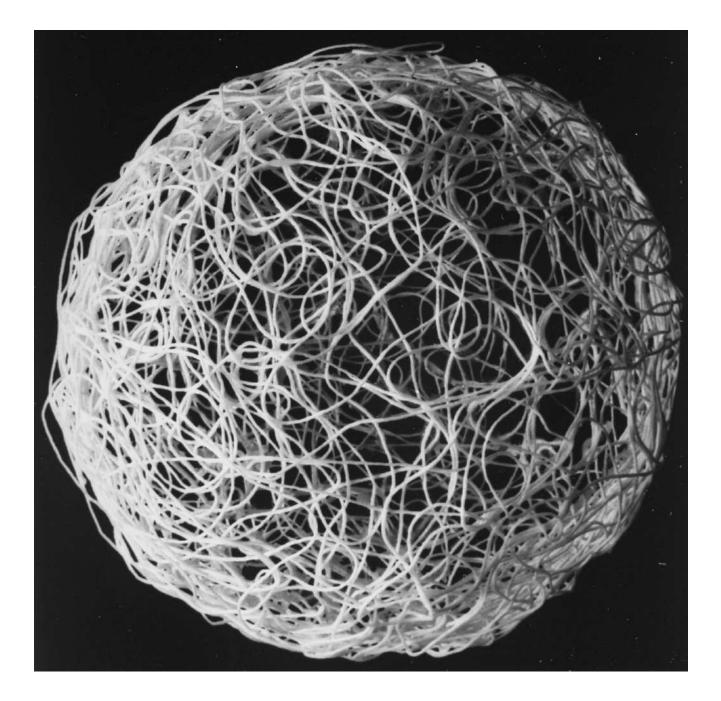
Bowls in 2 Dimensions



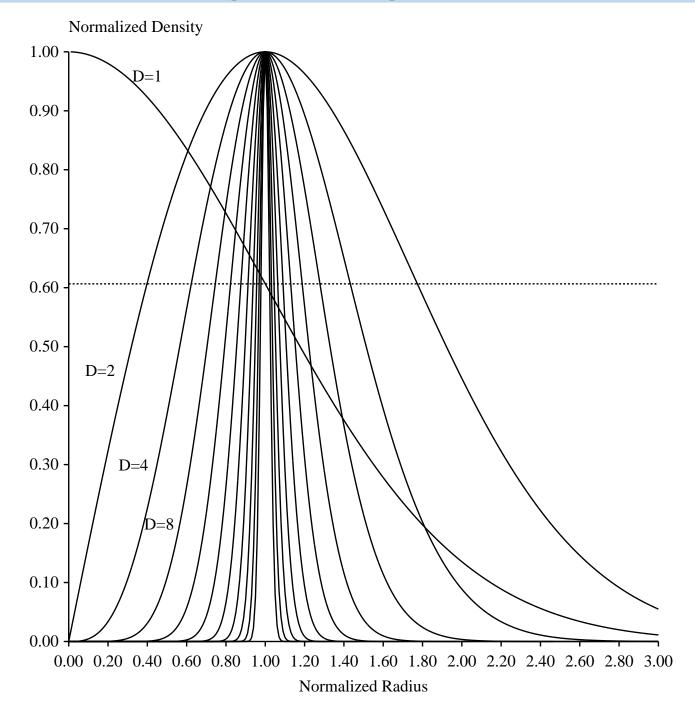
Spheres in 3 Dimensions




N Dimensional Sphere



Spheres tighten in high dimensions



Good Sphere Packing



 Good packing of spheres gives a molecule the capacity to make selections efficiently

Good Sphere Packing



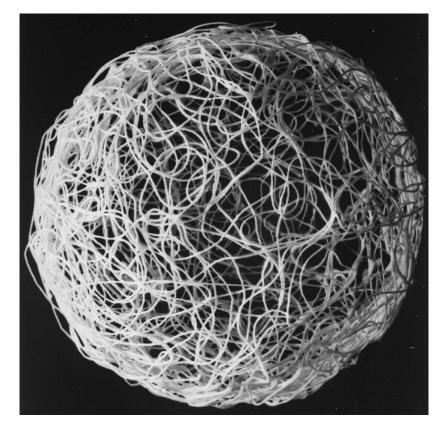
- Good packing of spheres gives a molecule the capacity to make selections efficiently
- Shannon's 1949 paper: each gumball is a message

Good Sphere Packing



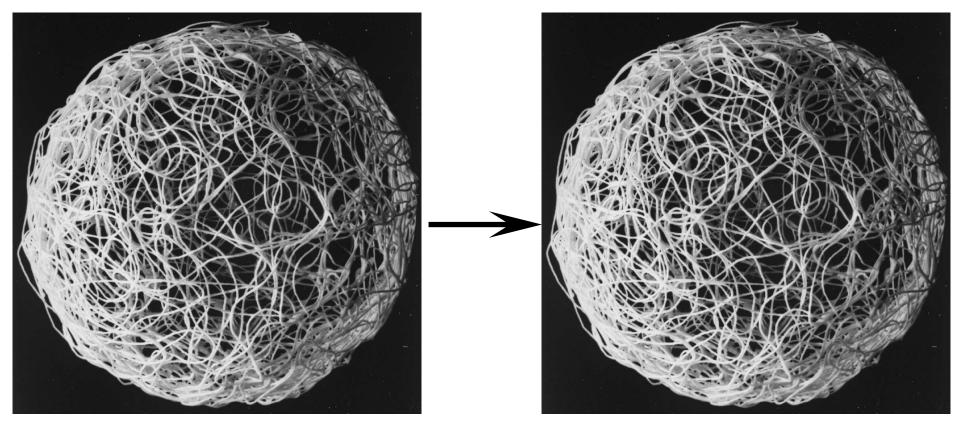
- Good packing of spheres gives a molecule the capacity to make selections efficiently
- Shannon's 1949 paper: each gumball is a message
- For a molecule each gumball is a state

Degenerate Sphere



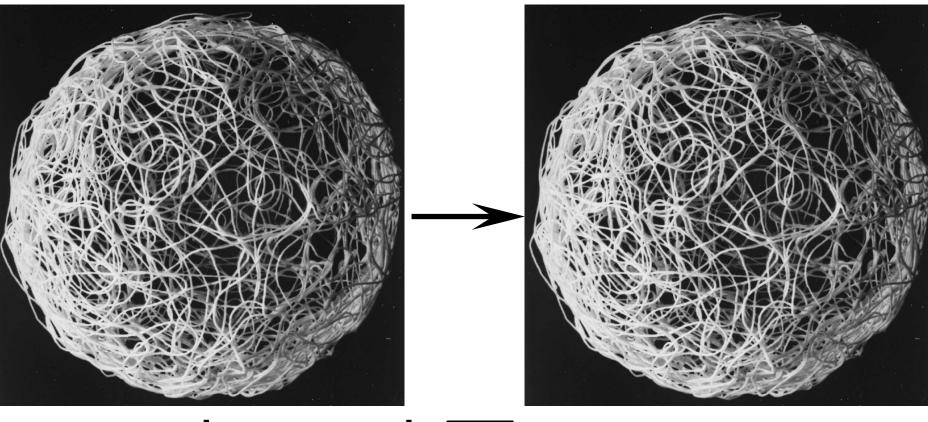
Degenerate Sphere

Forward Sphere



Degenerate Sphere


Forward Sphere






Degenerate Sphere

Forward Sphere



Degenerate Sphere


Forward Sphere



Energy dissipated to escape the Degenerate Sphere must exceed the Noise

Degenerate Sphere

Forward Sphere




Energy dissipated to escape the Degenerate Sphere must exceed the Noise

 $\sqrt{\mathsf{Power}} > \sqrt{\mathsf{Noise}}$

Degenerate Sphere

Forward Sphere




Energy dissipated to escape the Degenerate Sphere must exceed the Noise

 $\sqrt{\text{Power}} > \sqrt{\text{Noise}}$ SO Power > Noise

Degenerate Sphere

Forward Sphere



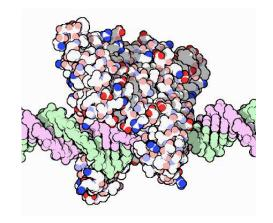
Energy dissipated to escape the Degenerate Sphere must exceed the Noise

 $\sqrt{\text{Power}} > \sqrt{\text{Noise}}$ SO Power > Noise SO Power/Noise > 1

Theoretical Isothermal Efficiency

• For molecular states of molecules with d_{space} 'parts' P energy is dissipated for noise N and

 $C = d_{space} \log_2(P/N+1) \leftarrow \text{machine capacity}$



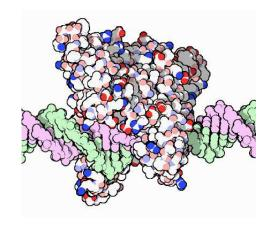
T. D. Schneider, Nucleic Acids Research (2010) 38: 5995-6006

Theoretical Isothermal Efficiency

• For molecular states of molecules with d_{space} 'parts' P energy is dissipated for noise N and

$$C = d_{space} \log_2(P/N+1) \leftarrow \text{machine capacity}$$

 $\epsilon_t = \frac{\ln\left(\frac{P}{N}+1\right)}{\frac{P}{N}} \leftarrow \text{molecular efficiency}$



T. D. Schneider, Nucleic Acids Research (2010) 38: 5995-6006

Theoretical Isothermal Efficiency

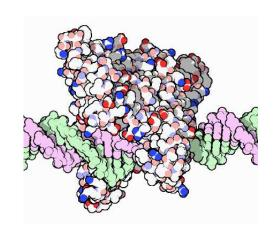
• For molecular states of molecules with d_{space} 'parts' P energy is dissipated for noise N and

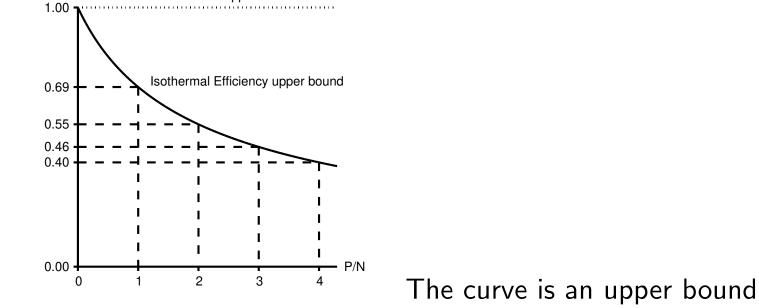
$$C = d_{space} \log_2(P/N+1) \leftarrow \text{machine capacity}$$

 $\epsilon_t = \frac{\ln\left(\frac{P}{N}+1\right)}{\frac{P}{N}} \leftarrow \text{molecular efficiency}$

Second Law upper bound

 ϵ_{t}





T. D. Schneider, Nucleic Acids Research (2010) 38: 5995-6006

Theoretical Isothermal Efficiency

• For molecular states of molecules with d_{space} 'parts' P energy is dissipated for noise N and

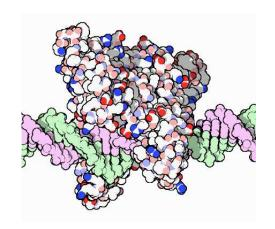
$$C = d_{space} \log_2(P/N+1) \leftarrow \text{machine capacity}$$

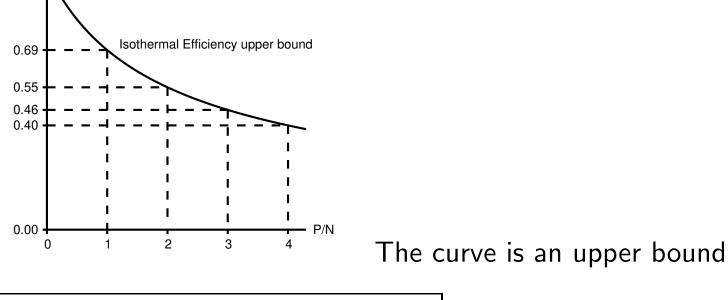
 $\epsilon_t = \frac{\ln\left(\frac{P}{N}+1\right)}{\frac{P}{N}} \leftarrow \text{molecular efficiency}$

Second Law upper bound

 ϵ_{t}

1.00 -

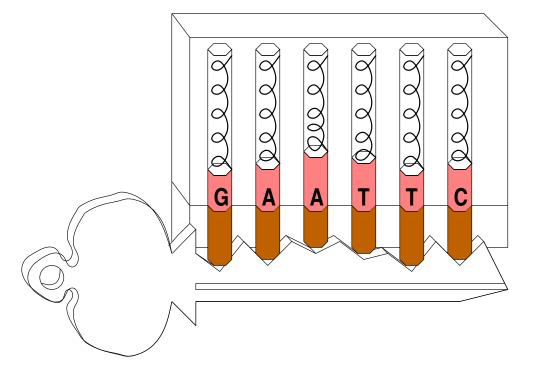




• If P/N = 1 the efficiency is 70%!

T. D. Schneider, Nucleic Acids Research (2010) 38: 5995-6006

Dimensionality



Like a key in a lock which has many independent pins, it takes many numbers to describe the vibrational state of a molecular machine

Channel capacity of molecular machine:

$$C = d_{space} \log_2 \left(\frac{P}{N} + 1\right) \quad \text{(bits per operation)} \tag{7}$$

Channel capacity of molecular machine:

$$C = d_{space} \log_2 \left(\frac{P}{N} + 1\right) \quad \text{(bits per operation)} \tag{7}$$

Maximum of the information R is the channel capacity:

$$C \ge R. \tag{8}$$

Channel capacity of molecular machine:

$$C = d_{space} \log_2 \left(\frac{P}{N} + 1 \right)$$
 (bits per operation) (7)

Maximum of the information R is the channel capacity:

$$C \ge R. \tag{8}$$

Dimensionality of the coding space:

$$D = 2d_{space} \tag{9}$$

since there are both a phase and an amplitude for each of the independent oscillator pins that describe the motions of a molecule at thermal equilibrium.

Channel capacity of molecular machine:

$$C = d_{space} \log_2 \left(\frac{P}{N} + 1 \right)$$
 (bits per operation) (7)

Maximum of the information R is the channel capacity:

$$C \ge R.$$
 (8)

Dimensionality of the coding space:

$$D = 2d_{space} \tag{9}$$

since there are both a phase and an amplitude for each of the independent oscillator pins that describe the motions of a molecule at thermal equilibrium.

Combining equations (7), (8) and (9) gives a lower bound for the dimensionality:

$$D \ge \frac{2R}{\log_2\left(\frac{P}{N}+1\right)}.\tag{10}$$



 In 1993 Vishnu Jejjala, THEN a graduated high school student from the NCI-Frederick Student Intern Program (SIP)



• In 1993 Vishnu Jejjala,



• In 1993 Vishnu Jejjala,

THEN a graduated high school student from the NCI-Frederick Student Intern Program (SIP) NOW a string theory physicist pointed out that the equation gives a lower bound on the dimension.

• Vishnu suggested there could be **another equation for an upper bound**.



• In 1993 Vishnu Jejjala,

- Vishnu suggested there could be **another equation for an upper bound**.
- He suggested that **the two bounds might converge** to give one number.



• In 1993 Vishnu Jejjala,

- Vishnu suggested there could be **another equation for an upper bound**.
- He suggested that **the two bounds might converge** to give one number.
- He set out to find that equation.



• In 1993 Vishnu Jejjala,

- Vishnu suggested there could be **another equation for an upper bound**.
- He suggested that **the two bounds might converge** to give one number.
- He set out to find that equation.
- He did not succeed.



18 years later ...

• Tom was reading a 1983 paper by the famous information theorist Jaynes.

- Tom was reading a 1983 paper by the famous information theorist Jaynes.
- Jaynes pointed out that the total energy in a molecule depends on the number of degrees of freedom.

- Tom was reading a 1983 paper by the famous information theorist Jaynes.
- Jaynes pointed out that the total energy in a molecule depends on the number of degrees of freedom.
- Each degree of freedom carries $\frac{1}{2}k_{B}T$ energy.

- Tom was reading a 1983 paper by the famous information theorist Jaynes.
- Jaynes pointed out that the total energy in a molecule depends on the number of degrees of freedom.
- Each degree of freedom carries $\frac{1}{2}k_{B}T$ energy.
- But since they are independent, degrees of freedom are dimensions D!

- Tom was reading a 1983 paper by the famous information theorist Jaynes.
- Jaynes pointed out that the total energy in a molecule depends on the number of degrees of freedom.
- Each degree of freedom carries $\frac{1}{2}k_{B}T$ energy.
- But since they are independent, degrees of freedom are dimensions D!
- For n atoms there are 3n-6 degrees of freedom.

- Tom was reading a 1983 paper by the famous information theorist Jaynes.
- Jaynes pointed out that the total energy in a molecule depends on the number of degrees of freedom.
- Each degree of freedom carries $\frac{1}{2}k_{B}T$ energy.
- But since they are independent, degrees of freedom are dimensions D!
- For n atoms there are 3n-6 degrees of freedom.
- A molecule can use only some of these: $D \ll 3n 6$.

- Tom was reading a 1983 paper by the famous information theorist Jaynes.
- Jaynes pointed out that the total energy in a molecule depends on the number of degrees of freedom.
- Each degree of freedom carries $\frac{1}{2}k_{B}T$ energy.
- But since they are independent, degrees of freedom are dimensions D!
- For n atoms there are 3n-6 degrees of freedom.
- A molecule can use only some of these: $D \ll 3n 6$.
- So the relevant thermal noise energy flowing through a molecule is:

 $N = \frac{1}{2}k_{\mathsf{B}}TD$ (joules per mmo) (11)

(mmo = molecular machine operation)

- Tom was reading a 1983 paper by the famous information theorist Jaynes.
- Jaynes pointed out that the total energy in a molecule depends on the number of degrees of freedom.
- Each degree of freedom carries $\frac{1}{2}k_{B}T$ energy.
- But since they are independent, degrees of freedom are dimensions D!
- For n atoms there are 3n-6 degrees of freedom.
- A molecule can use only some of these: $D \ll 3n 6$.
- So the relevant thermal noise energy flowing through a molecule is:

 $N = \frac{1}{2}k_{\mathsf{B}}TD$ (joules per mmo)

(11)

(mmo = molecular machine operation)

• Tom already had this equation in 1991!

• Tom's 70% discovery implies that the energy a molecule dissipates to make selections must exceed this thermal noise:

$$P > N \tag{12}$$

• Tom's 70% discovery implies that the energy a molecule dissipates to make selections must exceed this thermal noise:

$$P > N \tag{12}$$

So plugging in N:

$$P > N = \frac{1}{2}k_{\mathsf{B}}TD\tag{13}$$

• Tom's 70% discovery implies that the energy a molecule dissipates to make selections must exceed this thermal noise:

$$P > N \tag{12}$$

So plugging in N:

$$P > N = \frac{1}{2}k_{\mathsf{B}}TD\tag{13}$$

Rearrange:

$$\frac{P}{\frac{1}{2}k_{\mathsf{B}}T} > D. \tag{14}$$

That's an upper bound on the dimensionality!

• Tom's 70% discovery implies that the energy a molecule dissipates to make selections must exceed this thermal noise:

$$P > N \tag{12}$$

So plugging in N:

$$P > N = \frac{1}{2}k_{\mathsf{B}}TD\tag{13}$$

Rearrange:

$$\frac{P}{\frac{1}{2}k_{\mathsf{B}}T} > D. \tag{14}$$

That's an upper bound on the dimensionality!

Vishnu was right! There is an equation for the upper bound!

• The energy available in coding space for making selections is the free energy:

 $P = -\Delta G^{\circ}$ (joules per mmo) (15)

• The energy available in coding space for making selections is the free energy:

$$P = -\Delta G^{\circ}$$
 (joules per mmo) (15)

• The maximum bits that can be gained for that free energy is

$$R_{energy} \equiv -\Delta G^{\circ} / \mathcal{E}_{min}$$
 (bits per mmo) (16)

• The energy available in coding space for making selections is the free energy:

$$P = -\Delta G^{\circ}$$
 (joules per mmo) (15)

• The maximum bits that can be gained for that free energy is

$$R_{energy} \equiv -\Delta G^{\circ} / \mathcal{E}_{min}$$
 (bits per mmo) (16)

• Use the second law of thermodynamics as an ideal conversion factor between energy and bits:

$$\mathcal{E}_{min} = k_{\mathsf{B}}T\ln 2$$
 (joules per bit) (17)

• The energy available in coding space for making selections is the free energy:

$$P = -\Delta G^{\circ}$$
 (joules per mmo) (15)

• The maximum bits that can be gained for that free energy is

$$R_{energy} \equiv -\Delta G^{\circ} / \mathcal{E}_{min}$$
 (bits per mmo) (16)

• Use the second law of thermodynamics as an ideal conversion factor between energy and bits:

$$\mathcal{E}_{min} = k_{\mathsf{B}}T\ln 2$$
 (joules per bit) (17)

• A measured isothermal efficiency, $\epsilon_r < \epsilon_t$, is defined by the information gained, R, versus the information that could be gained for the given energy dissipation, R_{energy} :

$$\epsilon_r = R/R_{energy} \tag{18}$$

Convert to more useful form - Part 2 - Substitutions

• combining equations (15) to (18) gives

$$P = \mathcal{E}_{min} R_{energy} \tag{19}$$

$$= k_{\mathsf{B}}T\ln 2R_{energy} \tag{20}$$

$$= k_{\mathsf{B}} T R \ln 2 / \epsilon_r.$$
 (21)

Convert to more useful form - Part 2 - Substitutions

• combining equations (15) to (18) gives

$$P = \mathcal{E}_{min} R_{energy} \tag{19}$$

$$= k_{\mathsf{B}}T\ln 2R_{energy} \tag{20}$$

$$= k_{\mathsf{B}} T R \ln 2 / \epsilon_r. \tag{21}$$

• Inserting this result into equation (14) gives

$$\frac{2R\ln 2}{\epsilon_r} > D \tag{22}$$

Convert to more useful form - Part 2 - Substitutions

• combining equations (15) to (18) gives

$$P = \mathcal{E}_{min} R_{energy} \tag{19}$$

$$= k_{\mathsf{B}}T\ln 2R_{energy} \tag{20}$$

$$= k_{\mathsf{B}} T R \ln 2 / \epsilon_r. \tag{21}$$

• Inserting this result into equation (14) gives

$$\frac{2R\ln 2}{\epsilon_r} > D \tag{22}$$

• Equation (22) is an

upper bound on the dimensionality as a function of the information gain Rand the isothermal efficiency ϵ_r .

Bounds on the dimensionality of molecular machines

• Combining the lower bound (10) with the upper bound (22) $\frac{2R}{\log_2\left(\frac{P}{N}+1\right)} \le D < \frac{2R\ln 2}{\epsilon_r}$ (23)

Bounds on the dimensionality of molecular machines

- Combining the lower bound (10) with the upper bound (22) $\frac{2R}{\log_2\left(\frac{P}{N}+1\right)} \le D < \frac{2R\ln 2}{\epsilon_r}$ (23)
- \bullet To simplify terminology, define $\rho=P/N$

(23)

- Combining the lower bound (10) with the upper bound (22) $\frac{2R}{\log_2\left(\frac{P}{N}+1\right)} \le D < \frac{2R\ln 2}{\epsilon_r}$
- \bullet To simplify terminology, define $\rho=P/N$
- Notice that $\log_2(\rho+1) = \frac{\ln(\rho+1)}{\ln 2}$

• Combining the lower bound (10) with the upper bound (22)

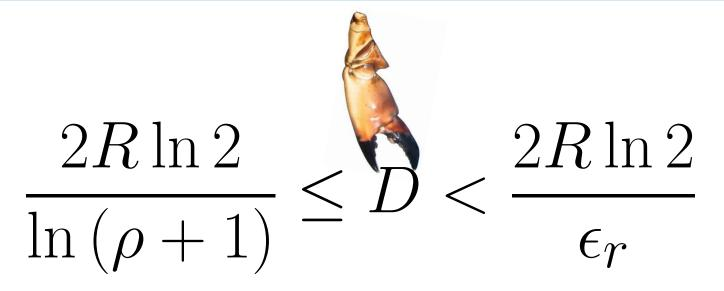
$$\frac{2\hat{R}}{\log_2\left(\frac{P}{N}+1\right)} \le D < \frac{2R\ln 2}{\epsilon_r}$$
(23)

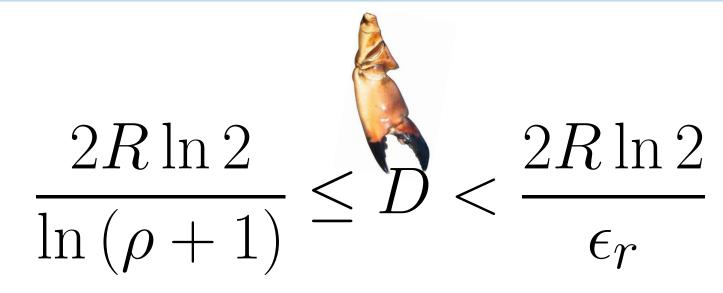
(24)

- \bullet To simplify terminology, define $\rho=P/N$
- Notice that $\log_2(\rho+1) = \frac{\ln(\rho+1)}{\ln 2}$

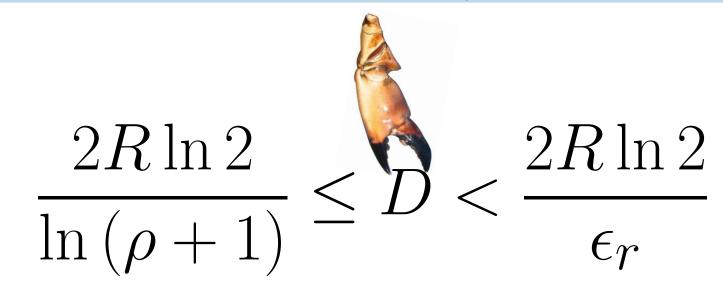
$$\frac{2R\ln 2}{\ln\left(\rho+1\right)} \le D < \frac{2R\ln 2}{\epsilon_r}$$

A beautifully symmetrical equation!



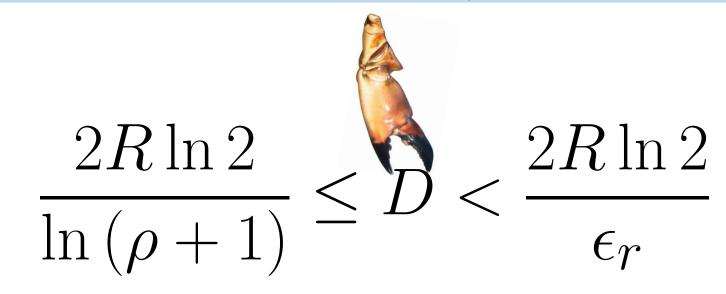


The dimensionality of a molecular machine is bounded on the two sides by three factors:



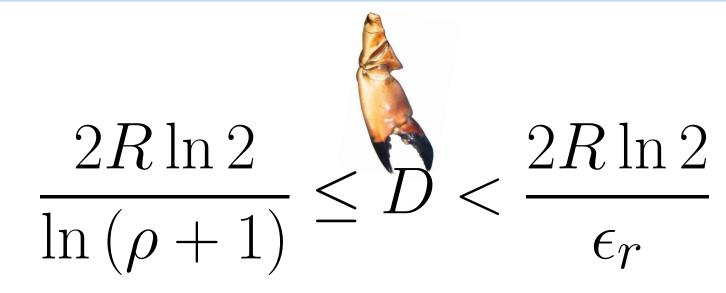
The dimensionality of a molecular machine is bounded on the two sides by three factors:

• R - the information gain in bits



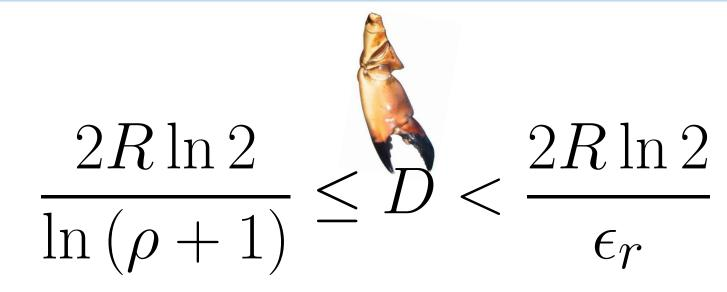
The dimensionality of a molecular machine is bounded on the two sides by three factors:

- R the information gain in bits
- ϵ_r the real isothermal efficiency



The dimensionality of a molecular machine is bounded on the two sides by three factors:

- R the information gain in bits
- ϵ_r the real isothermal efficiency
- ρ the normalized energy dissipation = P/N

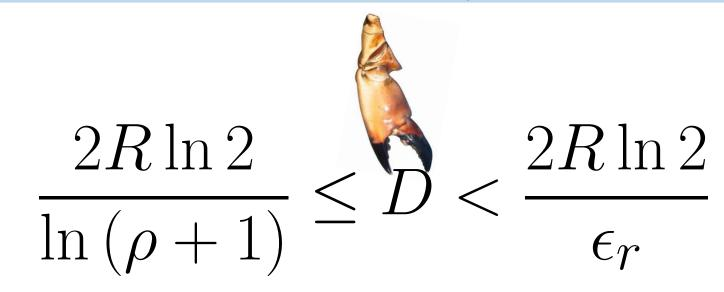


The dimensionality of a molecular machine is bounded on the two sides by three factors:

- R the information gain in bits
- ϵ_r the real isothermal efficiency
- ρ the normalized energy dissipation = P/N

As a molecular machine evolves:

ho
ightarrow 1 The left hand side converges to 2R.

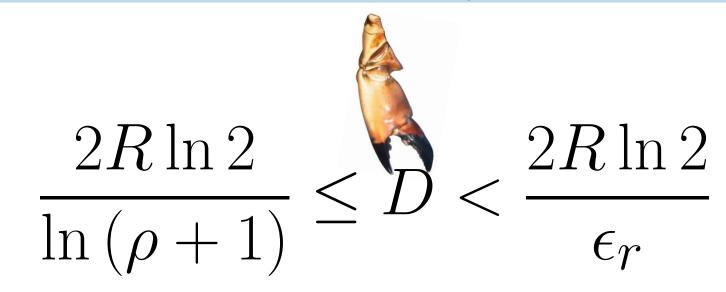


The dimensionality of a molecular machine is bounded on the two sides by three factors:

- R the information gain in bits
- ϵ_r the real isothermal efficiency
- ρ the normalized energy dissipation = P/N

As a molecular machine evolves:

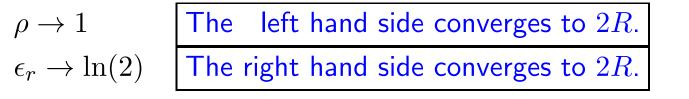
$$\begin{array}{ll} \rho \to 1 & \\ \epsilon_r \to \ln(2) & \\ \end{array} \begin{array}{ll} \text{The left hand side converges to } 2R. \\ \text{The right hand side converges to } 2R. \end{array}$$



The dimensionality of a molecular machine is bounded on the two sides by three factors:

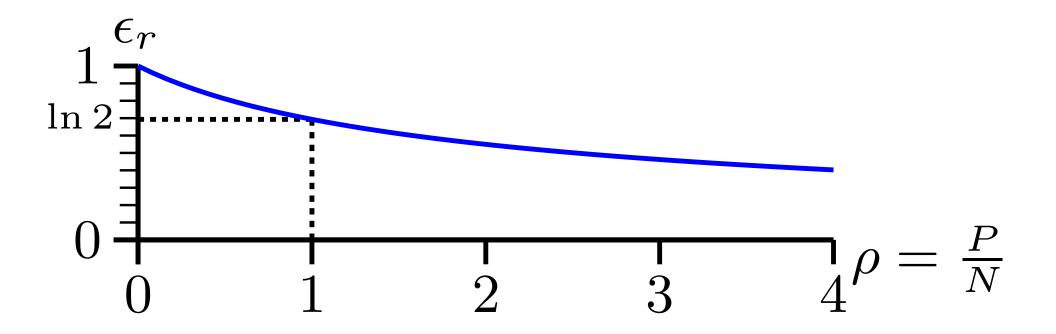
- R the information gain in bits
- ϵ_r the real isothermal efficiency
- ρ the normalized energy dissipation = P/N

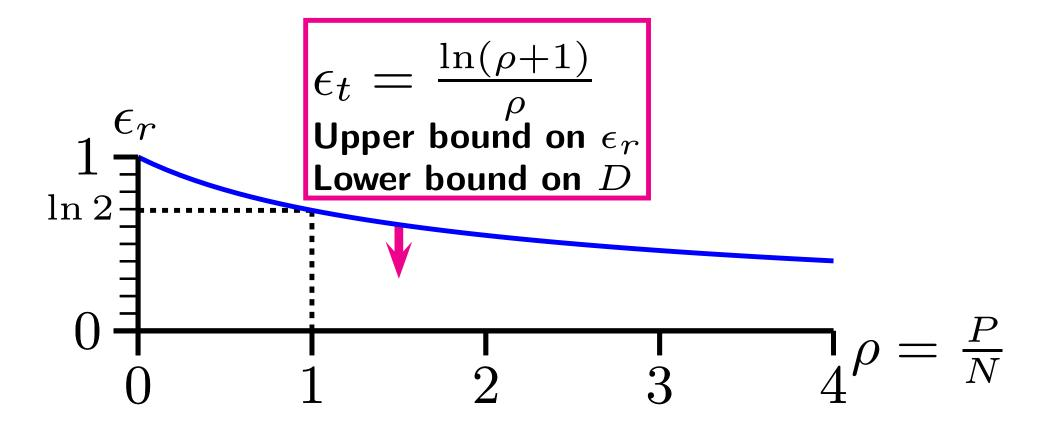
As a molecular machine evolves:

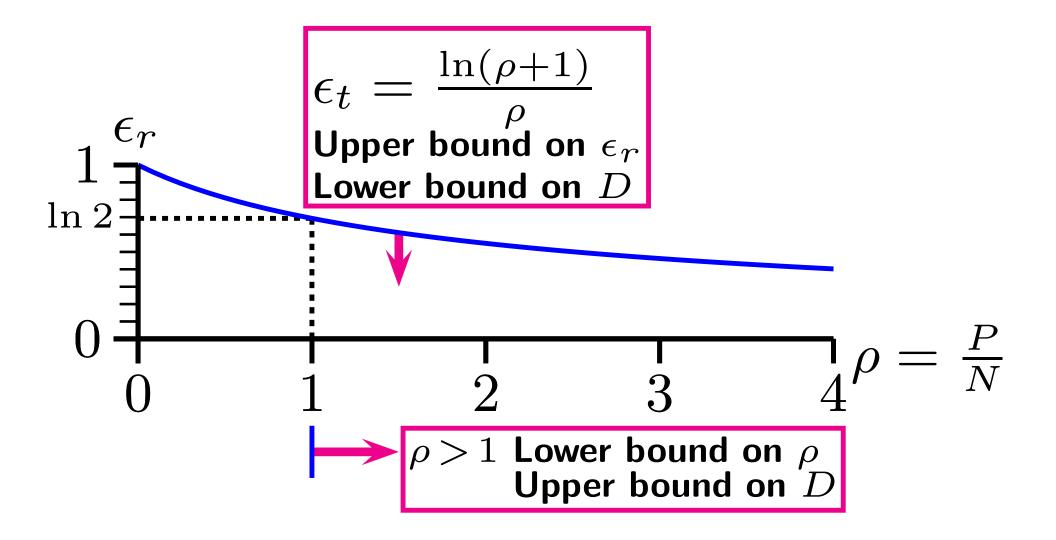


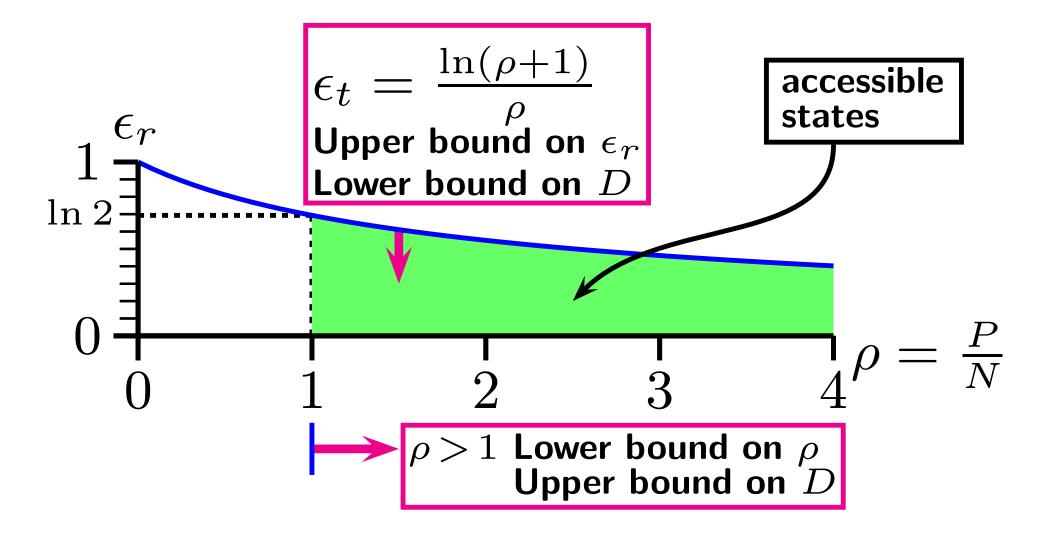
BOTH SIDES converge to 2R!

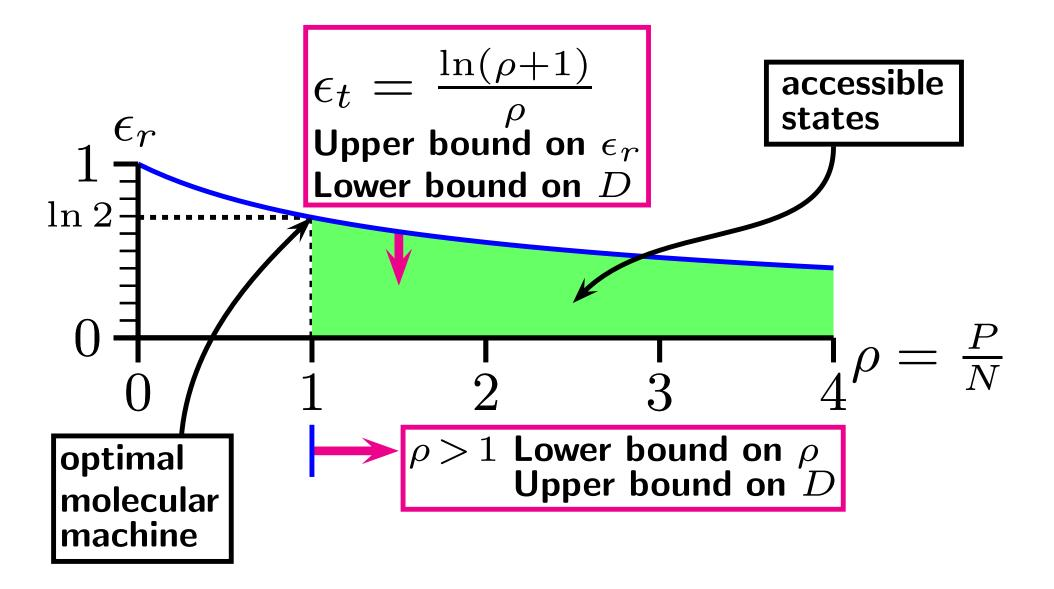
Vishnu was right about the convergence!

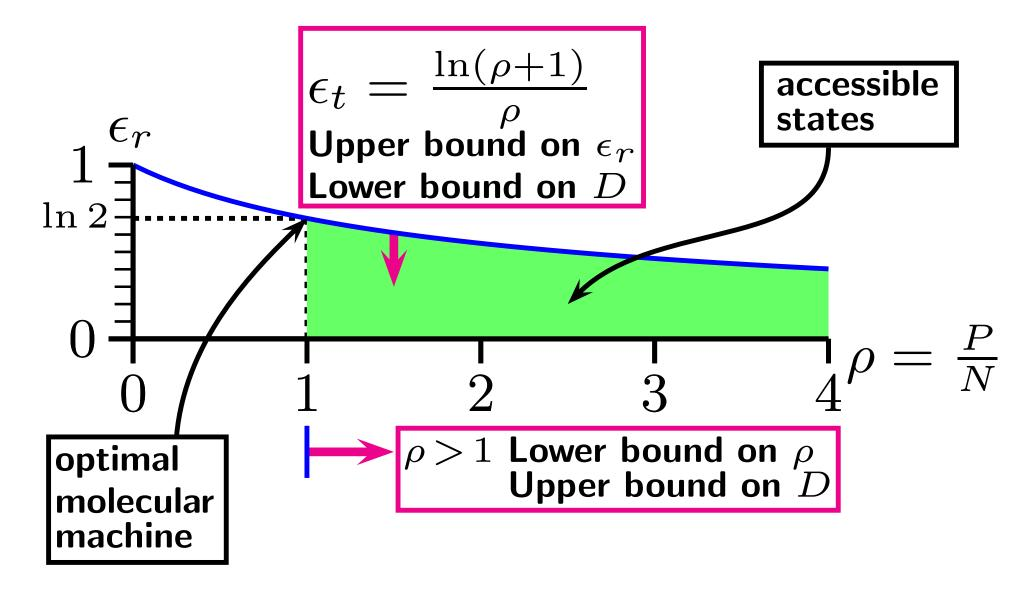












D = 2R when the molecular machine is optimal

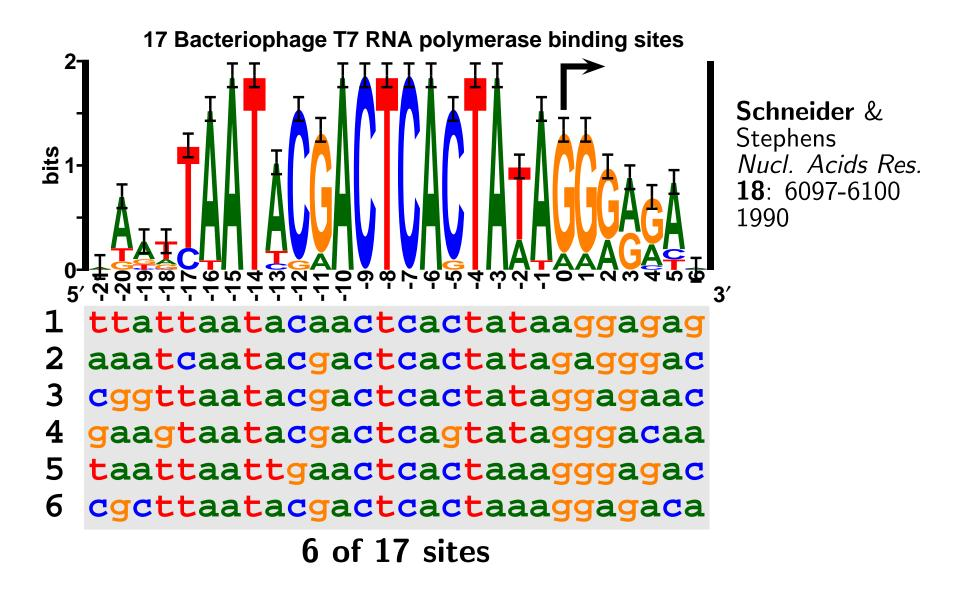
If a molecular machine has evolved to optimum, then the dimensionality is

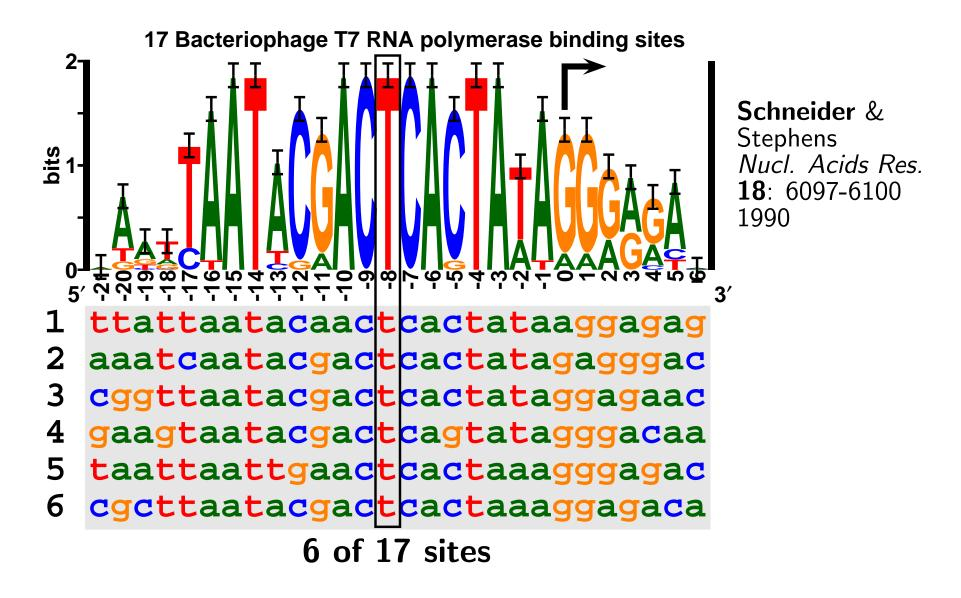
$$D = 2R$$

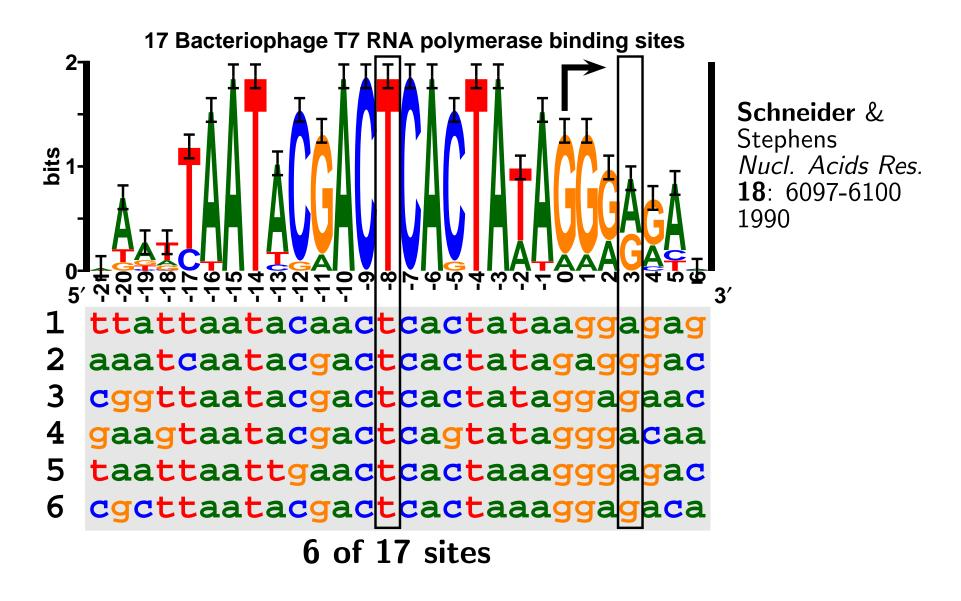
If a molecular machine has evolved to optimum, then the dimensionality is

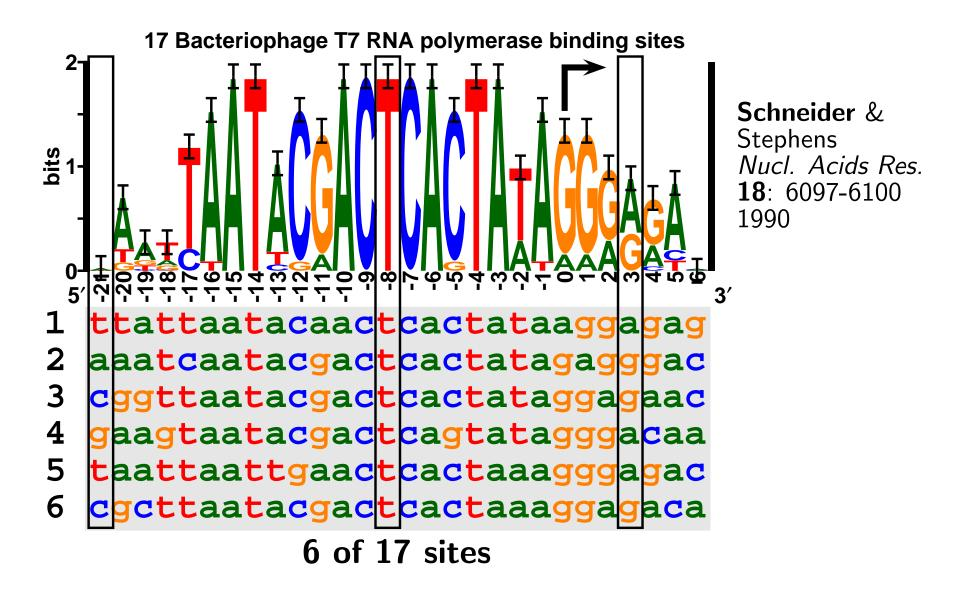
$$D = 2R$$

Let's calculate D for restriction enzymes!









Example:

Example:EcoRI

Example:
EcoRI
5' G↓AATTC 3'

Example:
EcoRI
5' G↓AATTC 3'
6 bases: selecting 1 in 4.

- Example:
- EcoRI
- 5′ G↓AATTC 3′
- 6 bases: selecting 1 in 4.
- Uncertainty before binding: 2 bits Uncertainty after binding: 0 bits Decrease in uncertainty: 2 bits

- Example: • EcoRI
- 5' G \downarrow AATTC 3'
- 6 bases: selecting 1 in 4.
- Uncertainty before binding: 2 bits Uncertainty after binding: 0 bits Decrease in uncertainty: 2 bits

• $6 \times (2 - 0) = 12$ bits

- Example:EcoRI
- 5' G \downarrow AATTC 3'
- 6 bases: selecting 1 in 4.
- Uncertainty before binding: 2 bits Uncertainty after binding: 0 bits Decrease in uncertainty: 2 bits
- $6 \times (2 0) = 12$ bits • $12 \times 2 = 24$ dimensions

Example:

• 5' GTY \downarrow RAC 3' Hinclll

Example: • 5' GTY \downarrow RAC 3' HincIII • 5' GT AC 3' • GT AC 3' : $(2 - 0) \times 4 = 8$ bits

total = 8

Example: • 5' GTY \downarrow RAC 3' Hinclll • 5' GTY JRAC 3' **GT** AC $:(2-0) \times 4 = 8$ bits $\mathbf{Y}\downarrow\mathbf{R}$: $(2-1)\times 2=2$ bits total = 8 + 2

Example: • 5' GTY \downarrow RAC 3' Hinclll • 5' GTY JRAC 3' **GT AC** $:(2-0) \times 4 = 8$ bits $\mathbf{Y} \downarrow \mathbf{R}$: $(2-1) \times 2 = 2$ bits total = 8 + 2 = 10 bits

Example: • 5' GTY \downarrow RAC 3' Hinclll • 5' GTY JRAC 3' **GT** AC $:(2-0) \times 4 = 8$ bits $\mathbf{Y} \downarrow \mathbf{R}$: $(2-1) \times 2 = 2$ bits total = 8 + 2 = 10 bits • 10 bits /2 = 5 compressed bases

Example: • 5' GTY \downarrow RAC 3' Hinclll • 5' GTY JRAC 3' **GT** AC : $(2 - 0) \times 4 = 8$ bits $\mathbf{Y} \downarrow \mathbf{R}$: $(2-1) \times 2 = 2$ bits total = 8 + 2 = 10 bits • 10 bits /2 = 5 compressed bases • 10 bits $\times 2 = 20$ dimensions

Example:

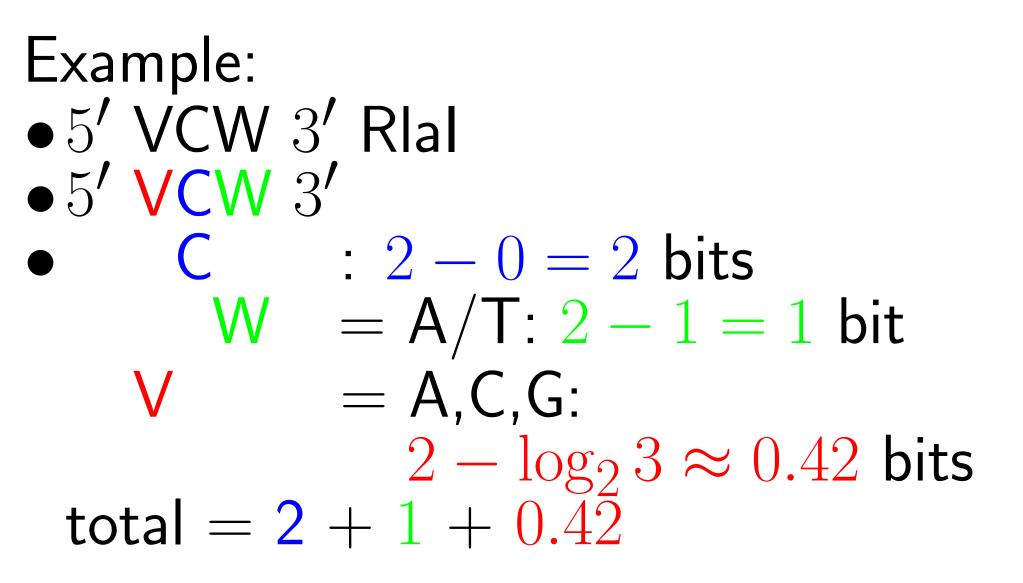
• 5' VCW 3' Rlal

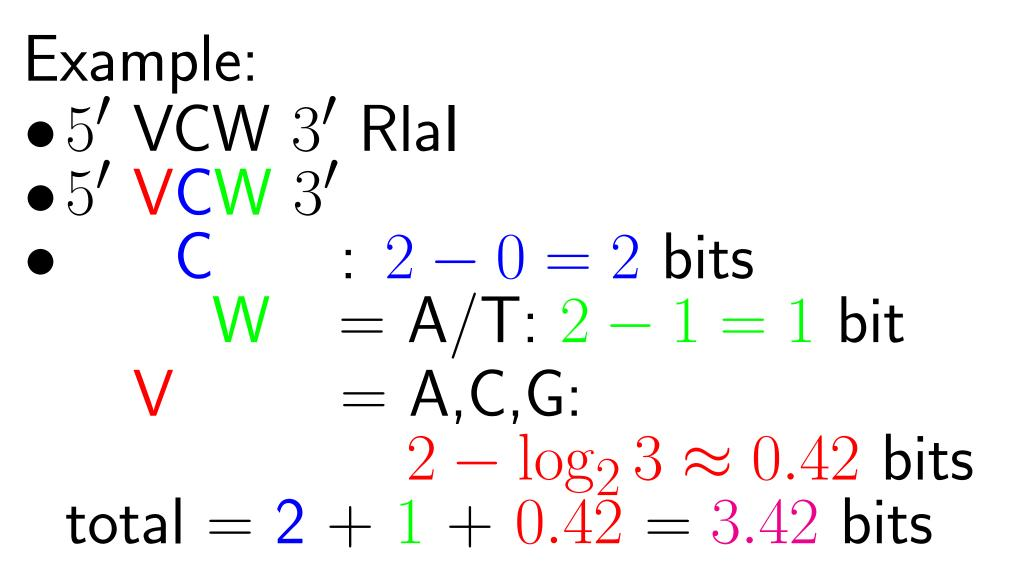
Example: • 5' VCW 3' Rlal • 5' C 3' • C : 2 - 0 = 2 bits

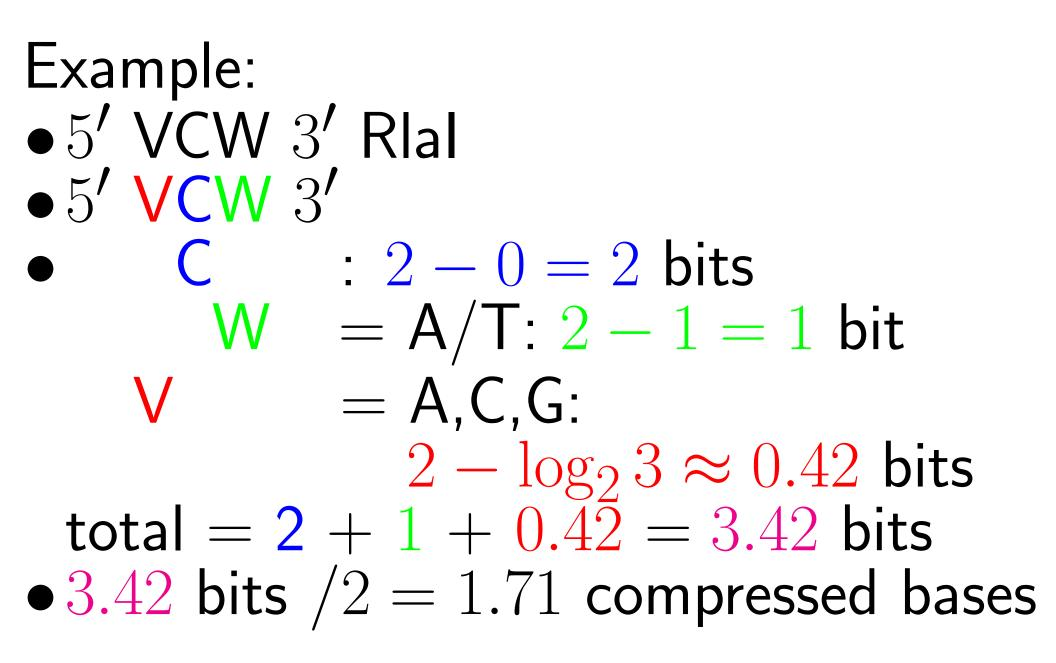
total = 2

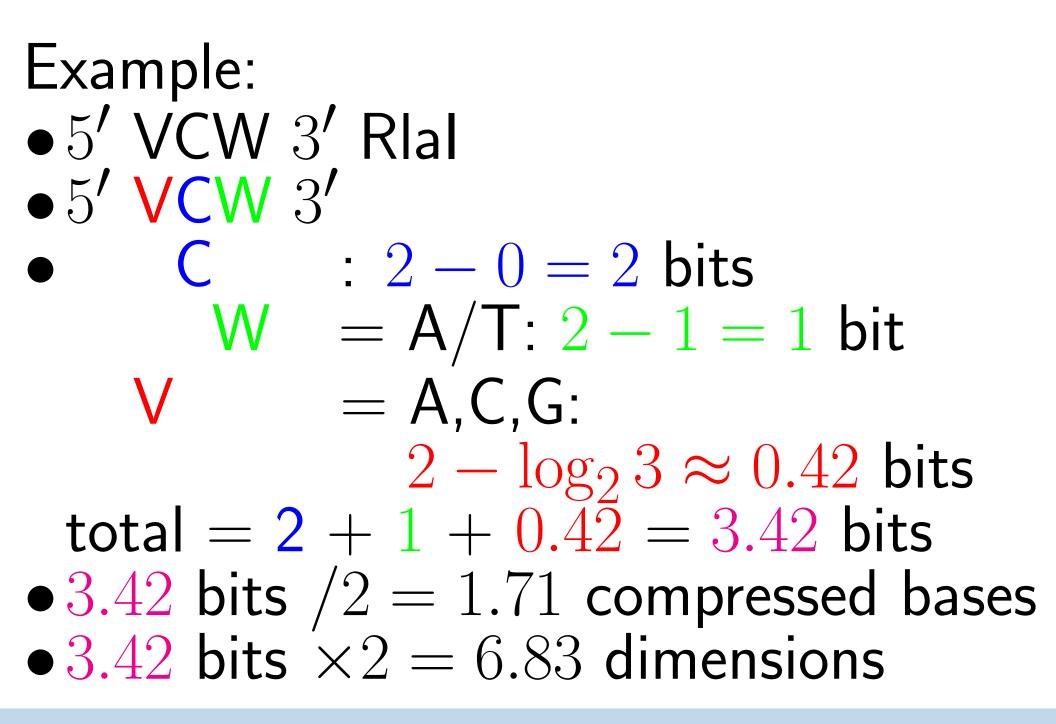
Example: • 5' VCW 3' Rlal • 5' CW 3' • C : 2 - 0 = 2 bits W = A/T: 2 - 1 = 1 bit

total = 2 + 1









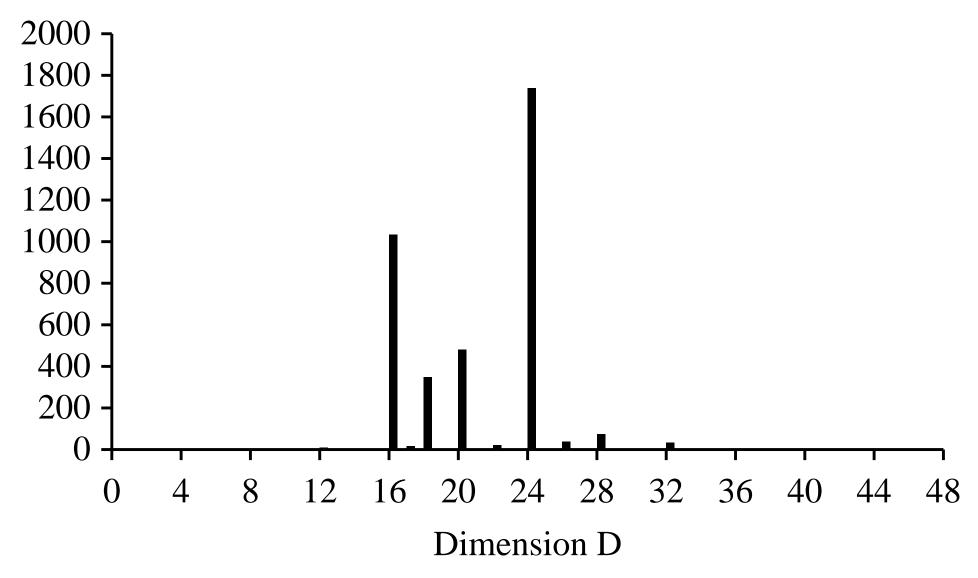
Restriction Enzyme Coding Space Dimensionality

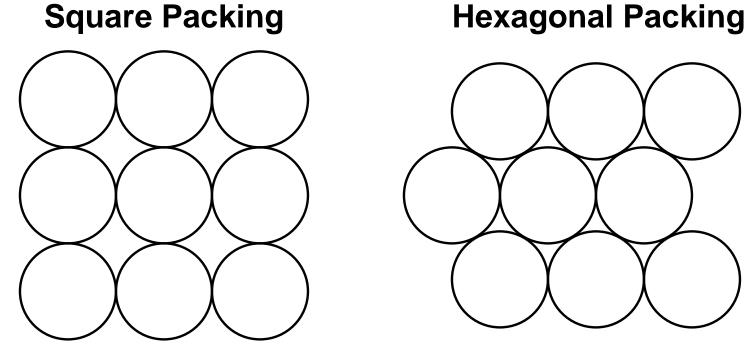
	Example Restriction Enzyme	Sequence	Compressed Bases, $\lambda=R/2$	Bits <i>R</i> (pins)	$\begin{array}{c} Dimension \\ D = 2R \end{array}$	Number N
-	MspJI	CNNR(9/13)	1.50	3.00	6.00	1
\Rightarrow		VCW	1.50		6.83	1
				3.42		
	Sgel	CNNGNNNNNNNN↓	2.00	4.00	8.00	5
	AspBHI	YSCNS(8/12)	2.50	5.00	10.00	1
	SgrTI	CCDS(10/14)	2.71	5.42	10.83	2
	CviJI	RG↓CŶĹ	3.00	6.00	12.00	9
	LpnPl	CCDG(10/14)	3.21	6.42	12.83	1
	M.NgoMXV	GCCHR ´ ´	3.71	7.42	14.83	1
	Taql	T↓CGA	4.00	8.00	16.00	1034
	Bsp1286l	GĎGCH↓C	4.42	8.83	17.66	15
	Avall	G↓GWCĊ	4.50	9.00	18.00	346
	Hin4I	(8/13)GAYNNNNVTC $(13/8)$	4.71	9.42	18.83	1
\Rightarrow	Hincl	ĠŤY↓ŔAC	5.00	10.00	20.00	480
	PpuMI	RG↓ĠWCCY	5.50	11.00	22.00	20
\Rightarrow	EcoRI	G↓ÅATTC	6.00	12.00	24.00	1738
	PspXI	VĊ↓TCGAGB	6.42	12.83	25.66	1
	RsrII	CG↓GWCCG	6.50	13.00	26.00	37
	SgrAl	CR↓CCGGYG	7.00	14.00	28.00	73
	KpnBl	CAĂANNNNNNRTCA	7.50	15.00	30.00	2
	Sfil	GGCCNNNN↓NGGCC	8.00	16.00	32.00	34

3802 restriction enzymes from Rich Roberts' Restriction Enzyme Database, REBASE

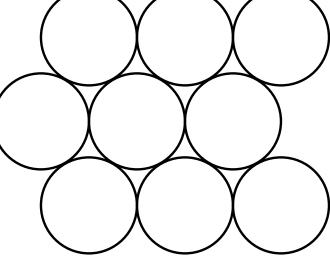
Restriction Enzyme Dimensionalities

Number of Restriction Enzymes





 $\pi r^2/(2\times r)^2=79\%$ of the plane filled



 $\pi/\sqrt{12}=91\%$ of the plane filled



hexagonal sphere packing



hexagonal sphere packing



green balls reveal square packing



hexagonal sphere packing



face centered cubic packing



green balls reveal square packing



hexagonal sphere packing



face centered cubic packing



green balls reveal square packing



more spheres show square packing

Higher Dimensional Sphere Packing?



What happens in higher dimensions?

Discovery of the Leech Lattice

Leech, John (1967), "Notes on sphere packings", Leech, John (1964), "Some sphere packings in higher space", Canadian Canadian Journal of Mathematics 19: 251-267 Journal of Mathematics 16: 657-682 SOME SPHERE PACKINGS IN HIGHER SPACE Introduction. This paper is concerned with the packing of equal spheres in Euclidean spaces [n] of n > 8 dimensions. To be precise, a packing is a distribution of spheres any two of which have at most a point of contact in distribution or spheres any two or which have at most a point or contact in common. If the centres of the spheres form a lattice, the packing is said to be a lattice packing. The densest lattice packings are known for spaces of up to a NUMBER PROVING. THE GENERAL LATTICE PACKINGS are KNOWN for spaces of up to eight dimensions (1, 2), but not for any space of more than eight dimensions. Further, although non-lattice packings are known in [3] and [5] which have the same density as the denset lattice packings, none is known which has greater density than the densest lattice packings in any space of up to eight greater density than the densest lattice packings in any space of up to eight dimensions, neither, for any space of more than two dimensions, has it been In Part 1 the densest lattice packings in [4] and [8] are generalized to packings, not all lattice packings, in [2^m], in which each sphere touches shown that they do not exist. $(2+2)(2+2^3)(2+2^3)\dots(2+2^m)$ others. This gives packings in [16] in which each sphere touches 4320 others, which may be the densest in this space. For m > 4 the corresponding packings which may be the densest in this space, For m > 3 the corresponding parkings are unlikely to be the densest, though they seem to be the densest yet In Part 2 some different analogies to the densest lattice packing in [8] are in Fart 2 some unerent analogies to the densest lattice packing in [0] are considered, which lead to new packings in [12] and [24]. In [12] this does not considered, which lead to new packings in [14] and [24]. In [12] this does not lead to any packing as dense as K_{12} (5), though it leads to new co-ordinates for some known packings. In [24] a dense lattice packing is found in which constructed. for some known packings. In [24] a gense lattice packing is found in which each sphere touches 98256 others. Other packings in up to 23 dimensions In Part 3 the densities of these packings are compared with Rogers' upper bound (10). This comparison is also made for the known densest lattice are found as sections of this packing in [24]. bound (10). This comparison is also made for the known densest lattice packings in up to eight dimensions for which it has not been made before. Packings in up to eight dimensions for which it has not been made before. The numbers of spheres touched are compared with Coxeter's upper bound (4). For the packings in [2ⁿ] the density and the number of spheres touched (2) FOR the packings in [4] the density and the number of spheres touched are of a much smaller order of magnitude than Rogers' and Coxeter's upper are of a much smaller order of magnitude than Rogers and Coxeter's upper bounds as $m \to \infty$. The packings in up to 24 dimensions are closer to the upper bounds, though not so close as in from 3 to 8 dimensions, that in [8] being especially close. Received June 26, 1963. 657

when expressed as an integer in the binary scale, has 1 s in just more positions whose significance corresponds to those binary constituent rows (§1.3) of the whose significance corresponds to mose onary consument rows (\$1.3) of the given row which do not have 1-parity. If a row has 1-parity, we can alter it in given row which do not have 1-parity. If a row has 1-parity, we can after it in two places so as to give it 2-parity; one may be chosen arbitrarily, and the other is then uniquely determined as above for a row not having 1-parity. Received June 30, 1965. Revised version received August 5, 1966.

any row naving exactly κ -parity differences in at least 2 places from any row naving (k+1)-parity. We now investigate whether there exist rows differing in more For k = 0 there is clearly no such row, since every row either has 1-parity than 2^k places from every row having (k + 1)-parity. (simple even parity) or can be altered in any one place so as to give it 1-parity. (simple even parity) or can be altered in any one place so as to give it 1-parity. There is also no such row for k = 1. If a row does not have 1-parity, then it can there is also no such row for $\kappa = 1$. If a row does not nave 1-parity, then it can be altered in one place to give it 2-parity; we reverse the digit whose position, be altered in one place to give it 2-parity; we reverse the digit whose position, when expressed as an integer in the binary scale, has I's in just those positions

1.31. This section and the next two are preliminary to the constructions of **1.31.** This section and the next two are premining to the constructions of sphere packings in §§1.61–1.63 below. It was shown in §1.3 that any two rows sphere packings in \$\$1.01-1.00 below. It was shown in \$1.0 that any two rows of 2^m binary digits having k-parity differ in at least 2^k places. It follows that of 2⁻⁻ binary digits naving *k*-parity differs in at least 2⁻⁻ places. It bolows that any row having exactly *k*-parity differs in at least 2^k places from any row having

in these spaces.

24 dimensions, in comparison with the best figures achieved by known packings

\$81.0, 2.0. Others are given in $\lfloor 2 \rfloor$, $m \neq 0$, with the same density as those of §1.6, but in which each sphere touches fewer other spheres than in the earlier 81.0, out in which each sphere touches rewer other spheres than in the earner packings. Acknowledgment is made of lattice packings in [2^m] given by Barnes packings. Acknowledgment is made or lattice packings in $[2^{-1}]$ given by barnes and Wall (2) in anticipation of §1.6 (in which the packings were lattice packand wan (4) in an unparticle of 81.0 (in which the packings were nature packings only for $m \leq 6$). Denser packings than those of §2.4 are given for [11], as ings only for $m \leq 0$). Denser packings than mose of §2.4 are given for [11], as a section of K_{12} , and for [22] and [23], as sections of the new packing in [24]; a security of A12, and for [24] and [49], as security of the new packing in [24]; that in [11] is due to Barnes (1). A proof is given that the packing in [16] (§1.2) is a section of those in [24] (§2.3 or §2.31). Table I supersedes those of (4), giving values of Rogers' bound for the density of packings, and Coxeter's **(4)**, giving values of Rogers bound for the density of packings, and Coxeter's bound for the number of spheres that may touch any one, for spaces of up to

section numbers have a further digit added; thus §1.41 here supplements \$1.4 of (4). References by section numbers are always to (4) or to the present notes, but references to other papers are numbered independently. The principal results of these notes are the following. New sphere packings The principal results of these notes are the following. New sphere packings are given in $[2^m]$, $m \ge 6$, and in [24], which are twice as dense as those of 10^{-10} and 10^{-10} and 10^{-10} . are given in $[2^m]$, $m \ge 0$, and in $[2^n]$, which are twice as dense as those of §§1.6, 2.3. Others are given in $[2^m]$, $m \ge 5$, with the same density as those of

These notes are to supplement my paper (4), and should be read in conjunction with it. Both are divided into three parts, and in these notes the

NOTES ON SPHERE PACKINGS

Discovery of the Leech Lattice

Leech, John (1964), "Some sphere packings in higher space", Canadian Journal of Mathematics 16: 657-682 SOME SPHERE PACKINGS IN HIGHER SPACE

Introduction. This paper is concerned with the packing of equal spheres in Euclidean spaces [n] of n > 8 dimensions. To be precise, a packing is a distribution of spheres any two of which have at most a point of contact in distribution or spheres any two or which have at most a point or contact in common. If the centres of the spheres form a lattice, the packing is said to be a lattice packing. The densest lattice packings are known for spaces of up to a minute proving. The definest factors packings are known for spaces of up to eight dimensions (1, 2), but not for any space of more than eight dimensions. Further, although non-lattice packings are known in [3] and [5] which have the same density as the densest lattice packings, none is known which has greater density than the densest lattice packings in any space of up to eight greater density than the densest lattice packings in any space of up to eight dimensions, neither, for any space of more than two dimensions, has it been

24 dimensions,

in these spaces.

Leech, John (1967), "Notes on sphere packings", Canadian Journal of Mathematics 19: 251-267 NOTES ON SPHERE PACKINGS

These notes are to supplement my paper (4), and should be read in con-

junction with it. Both are divided into three parts, and in these notes the section numbers have a further digit added; thus \$1.41 here supplements \$1.4 of (4). References by section numbers are always to (4) or to the present notes, but references to other papers are numbered independently. The principal results of these notes are the following. New sphere packings The principal results of these notes are the following. New sphere packings are given in $[2^m]$, $m \ge 6$, and in [24], which are twice as dense as those of 10^{-10} and 10^{-10} and 10^{-10} . are given in [2], $m \ge 0$, and in [2], $m \ge 5$, which are twice as density as those of §§1.6, 2.3. Others are given in [2^m], $m \ge 5$, with the same density as those of

\$81.0, 2.0. Others are given in $\lfloor 2 \rfloor$, $m \neq 0$, with the same density as those of §1.6, but in which each sphere touches fewer other spheres than in the earlier 81.0, out in which each sphere touches rewer other spheres than in the earner packings. Acknowledgment is made of lattice packings in [2^m] given by Barnes packings. Acknowledgment is made or lattice packings in $[2^{-1}]$ given by barnes and Wall (2) in anticipation of §1.6 (in which the packings were lattice packcould for $m \leq 6$). Denser packings than those of §2.4 are given for [11], as and for [22] and [23], as sections of the new packing in [24];

nes (1). A proof is given that the packing in [16] in [24] (§2.3 or §2.31). Table I supersedes those of

1.31. This section and the next two are premining to the constructions of sphere packings in §§1.61–1.63 below. It was shown in §1.3 that any two rows

sphere packings in \$\$1.01-1.00 below. It was shown in \$1.0 that any two rows of 2^m binary digits having k-parity differ in at least 2^k places. It follows that

any row having exactly k-parity differs in at least 2^k places from any row having

(k+1)-parity. We now investigate whether there exist rows differing in more

For k = 0 there is clearly no such row, since every row either has 1-parity

(simple even parity) or can be altered in any one place so as to give it 1-parity.

(simple even parity) or can be altered in any one place so as to give it 1-parity. There is also no such row for k = 1. If a row does not have 1-parity, then it can

There is also no such row for $\kappa = 1$. If a row does not nave 1-parity, then it can be altered in one place to give it 2-parity; we reverse the digit whose position,

be altered in one place to give it 2-parity; we reverse the digit whose position, when expressed as an integer in the binary scale, has I's in just those positions

when expressed as an integer in the binary scale, has 1 s in just more positions whose significance corresponds to those binary constituent rows (§1.3) of the

given row which do not have 1-parity. If a row has 1-parity, we can alter it in

rs' bound for the density of packings, and Coxeter's

spheres that may touch any one, for spaces of up to ison with the best figures achieved by known packings **1.31.** This section and the next two are preliminary to the constructions of

packings, not all lattice packings, in [2^m], in which each sphere touches The Best Sphere Packing others. This gives packings in [16] in which ea which may be the densest in this space. For m which may be the densest, though they they to be the densest, though they In Part 2 some different analogies to the densest lattice packing in [8] are are unlikely to be the densest, though they

constructed.

shown that they do not exist.

are found as sections of this packing in [24].

In Part 1 the densest lattice packings in [4] and [8] are generalized to

 $(2+2)(2+2^{s})(2+2^{s})\cdots$

considered, which lead to new packings in [12] and [24]. In [12] this does not

considered, which lead to new packings in [14] and [24]. In [12] this does not lead to any packing as dense as K_{12} (5), though it leads to new co-ordinates

for some known packings. In [24] a dense lattice packing is found in which

for some known packings. In [24] a gense lattice packing is found in which each sphere touches 98256 others. Other packings in up to 23 dimensions

In Part 3 the densities of these packings are compared with Rogers' upper

bound (10). This comparison is also made for the known densest lattice

bound (10). This comparison is also made for the known densest lattice packings in up to eight dimensions for which it has not been made before.

Packings in up to eight dimensions for which it has not been made before. The numbers of spheres touched are compared with Coxeter's upper bound

(4). For the packings in [2^m] the density and the number of spheres touched

(2) FOR the packings in [4] the density and the humber of spheres touched are of a much smaller order of magnitude than Rogers' and Coxeter's upper

are of a much smaller order of magnitude than Rogers and Coxeter's upper bounds as $m \to \infty$. The packings in up to 24 dimensions are closer to the

upper bounds, though not so close as in from 3 to 8 dimensions, that in [8]

657

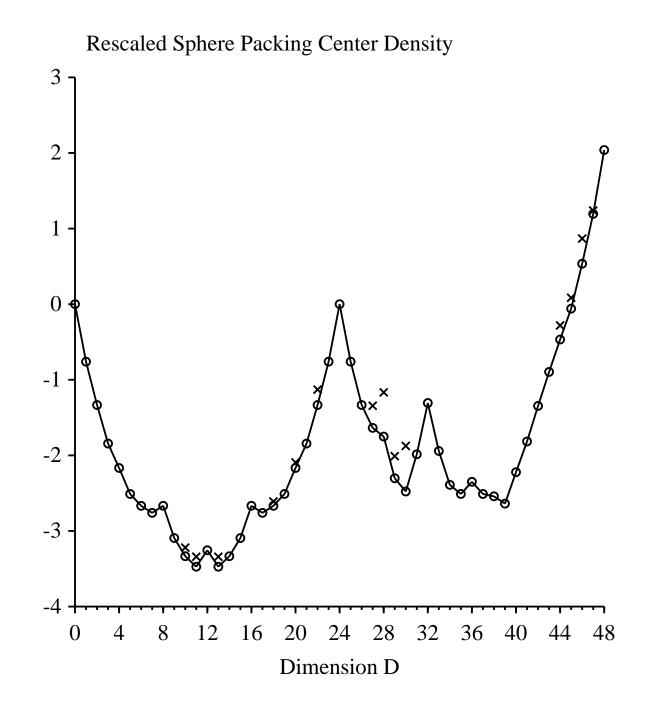
given row which do not have 1-parity. If a row has 1-parity, we can after it in two places so as to give it 2-parity; one may be chosen arbitrarily, and the other is then uniquely determined as above for a row not having 1-parity. Received June 30, 1965. Revised version received August 5, 1966.

than 2^k places from every row having (k + 1)-parity.

Received June 26, 1963.

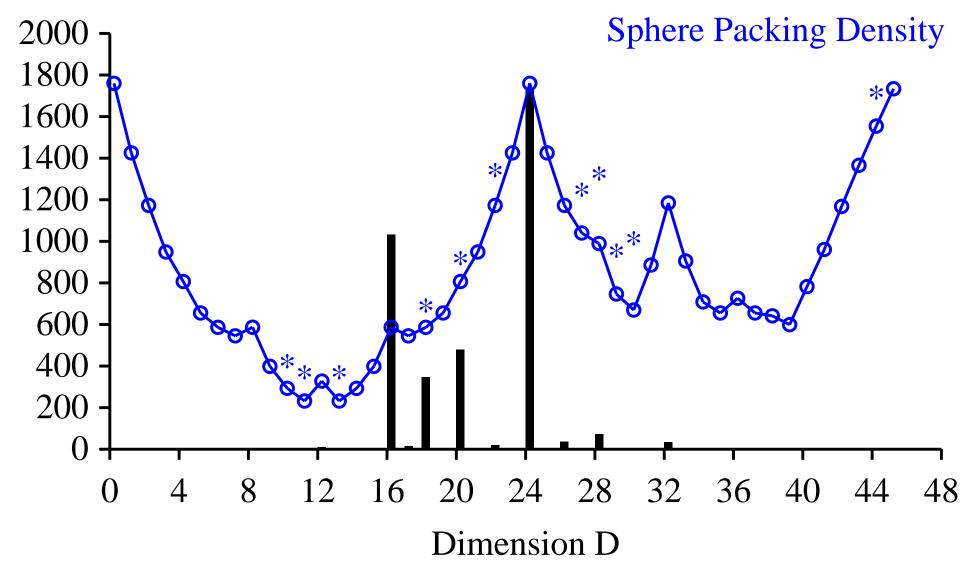
being especially close.

Best Sphere Packing



Restriction Enzyme Dimensions & Best Packing

Number of Restriction Enzymes






Fig. 1. A hardware prototype of the 19 200 bit/s Leech modem.

Lang & Longstaff, IEEE J. on Selected Areas in Comm. 7:968-973, 1989




Fig. 1. A hardware prototype of the 19 200 bit/s Leech modem.

• Leech Lattice 19,200 bit/sec modem built by Motorola

Lang & Longstaff, IEEE J. on Selected Areas in Comm. 7:968-973, 1989


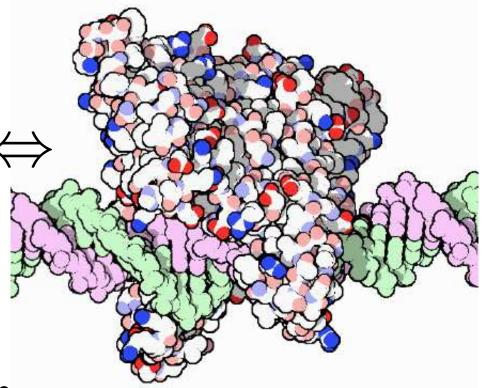


Fig. 1. A hardware prototype of the 19 200 bit/s Leech modem.



- Leech Lattice 19,200 bit/sec mode
- EcoRI decodes one of 4096 patterns probably using the Leech Lattice

Lang & Longstaff, IEEE J. on Selected Areas in Comm. 7:968–973, 1989


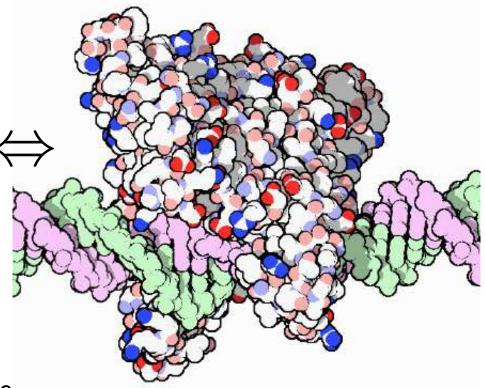
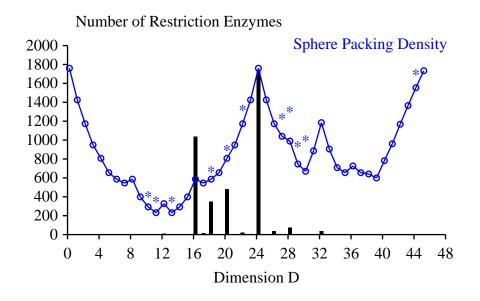


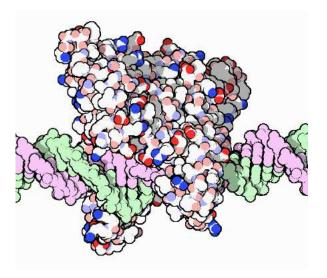
Fig. 1. A hardware prototype of the 19 200 bit/s Leech modem.

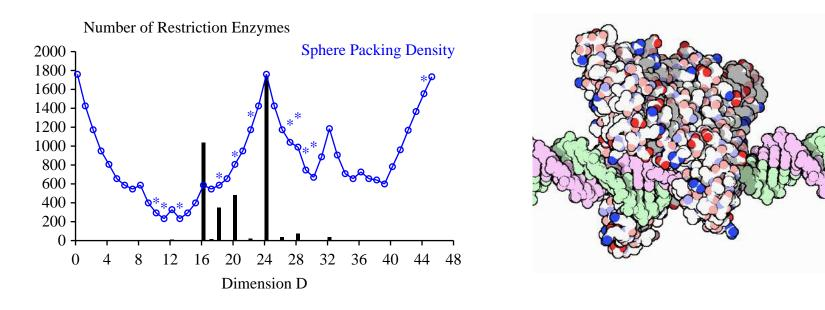


- Leech Lattice 19,200 bit/sec mode
- EcoRI decodes one of 4096 patterns probably using the Leech Lattice
- Single molecules could be used to build a modem, in theory.

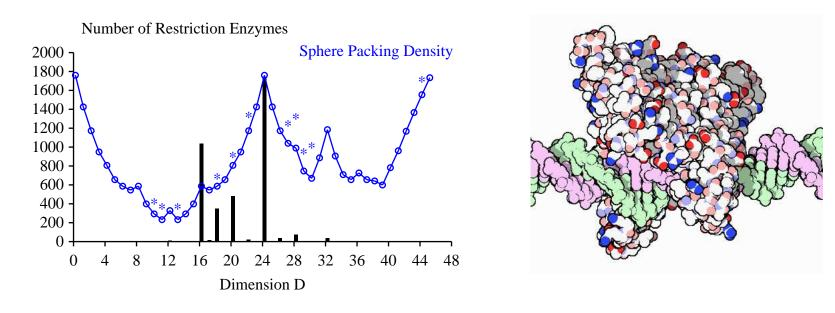
Lang & Longstaff, IEEE J. on Selected Areas in Comm. 7:968-973, 1989



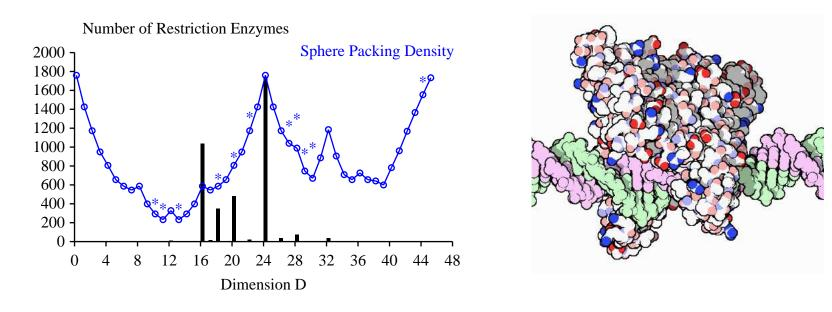




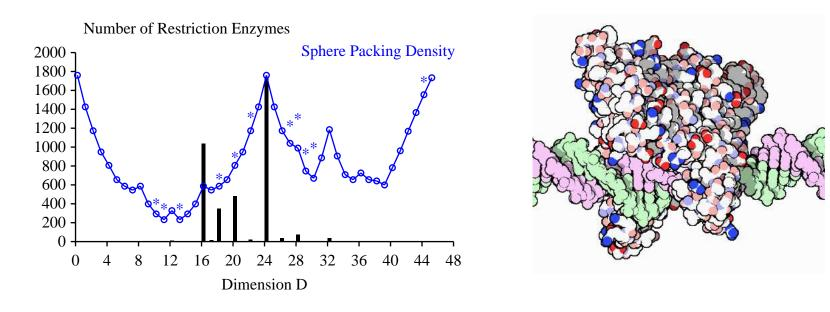
 6 base cutting restriction enzymes work in 24 dimensions 4 base cutting restriction enzymes work in 16 dimensions Both have good lattice packings.



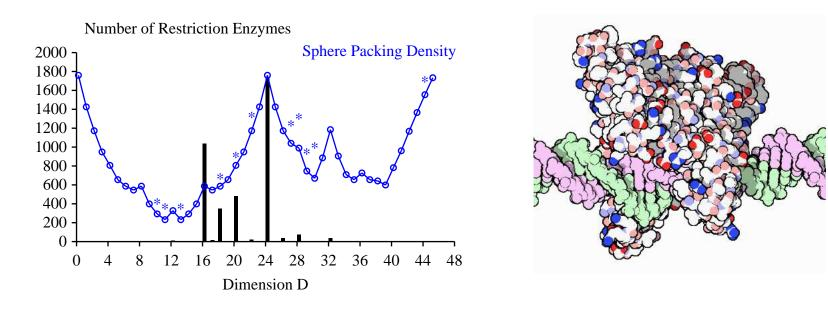
- 6 base cutting restriction enzymes work in 24 dimensions 4 base cutting restriction enzymes work in 16 dimensions Both have good lattice packings.
- Restriction Enzymes probably use the 24 dimensional Leech Lattice



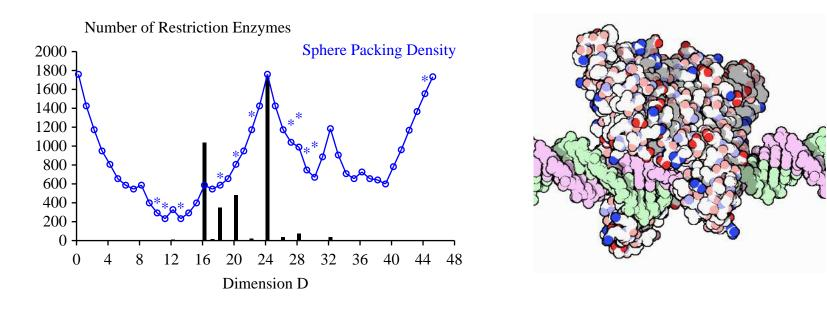
- 6 base cutting restriction enzymes work in 24 dimensions 4 base cutting restriction enzymes work in 16 dimensions Both have good lattice packings.
- Restriction Enzymes probably use the 24 dimensional Leech Lattice
- Good packing can explain why restriction enzymes are so precise



- 6 base cutting restriction enzymes work in 24 dimensions 4 base cutting restriction enzymes work in 16 dimensions Both have good lattice packings.
- Restriction Enzymes probably use the 24 dimensional Leech Lattice
- Good packing can explain why restriction enzymes are so precise
- Dimensionality is a clue to mechanism



- 6 base cutting restriction enzymes work in 24 dimensions 4 base cutting restriction enzymes work in 16 dimensions Both have good lattice packings.
- Restriction Enzymes probably use the 24 dimensional Leech Lattice
- Good packing can explain why restriction enzymes are so precise
- Dimensionality is a clue to mechanism
- Leech Lattice coding is used for modern communications



- 6 base cutting restriction enzymes work in 24 dimensions 4 base cutting restriction enzymes work in 16 dimensions Both have good lattice packings.
- Restriction Enzymes probably use the 24 dimensional Leech Lattice
- Good packing can explain why restriction enzymes are so precise
- Dimensionality is a clue to mechanism
- Leech Lattice coding is used for modern communications
- Single molecules probably can be used to do communications!

- N. J. A. Sloane
- Rich Roberts
- Soren Brunak and Technical University of Denmark
- Michael Smith, NCI
- Intramural Research Program of the NIH, National Cancer Institute, Center for Cancer Research.
- At Queen Mary, University of London Vishnu Jejjala was supported by the UK Science and Technology Facilities Council under grant ST/G000565/1.
- Vishnu Jejjala, School of Physics, University of the Witwatersrand, Johannesburg, South Africa.

Support: South African Research Chairs Initiative of Department of Science and Technology and National Research Foundation.



Version

version = 1.64 of latticetalk.tex 2020 Jul 28